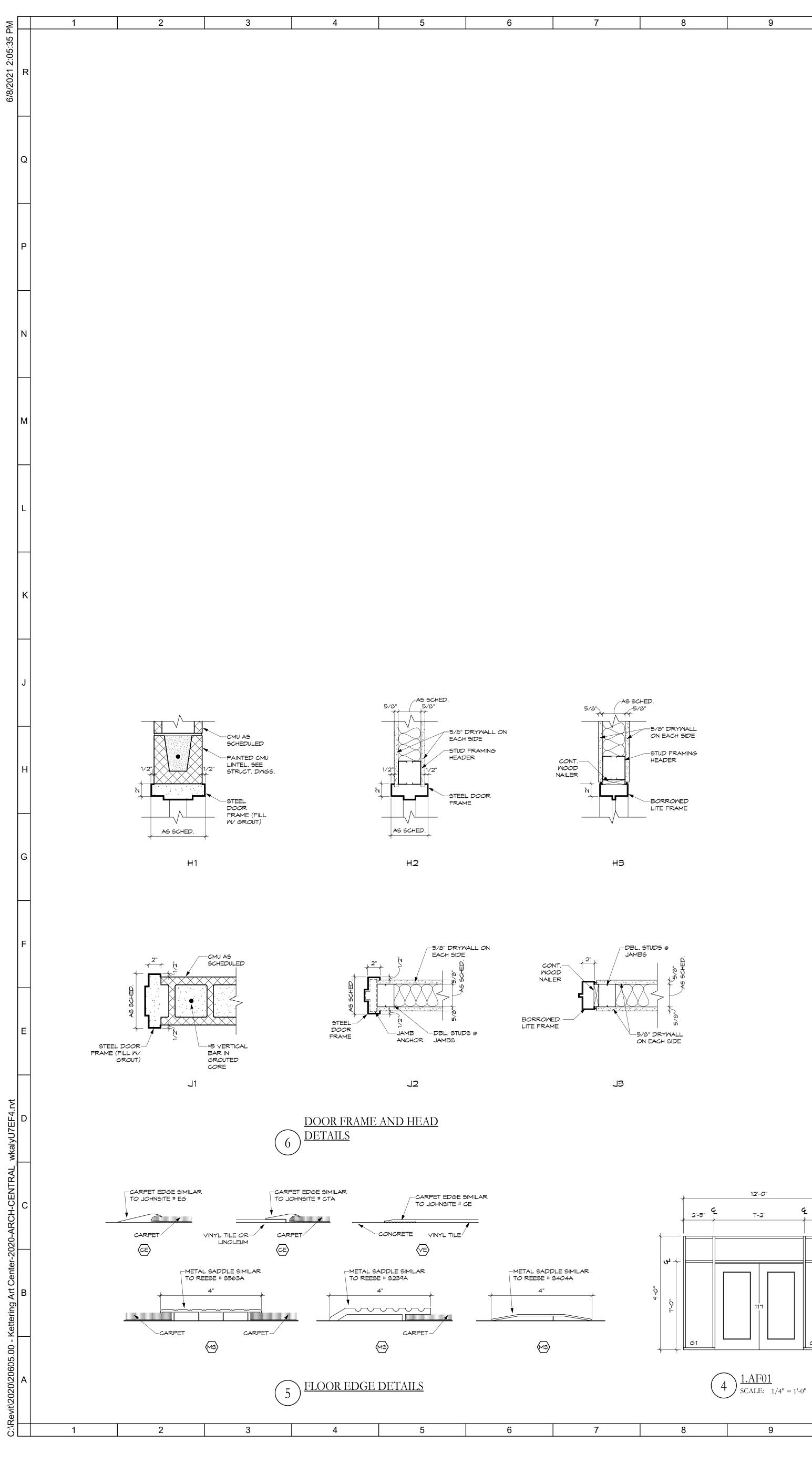
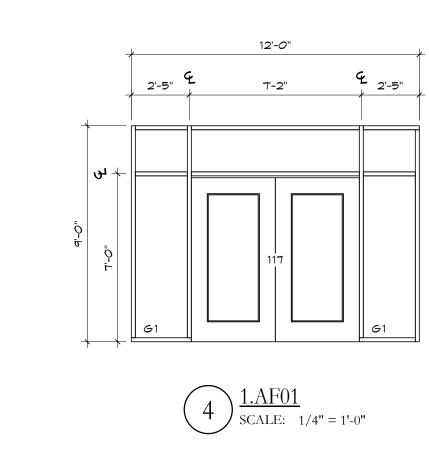


NOTES:]
INNUM DOOR AND FRAME, PREP OPENING FOR N OF NEW ALUMINUM DOOR AND FRAME IMINUM WINDOW AND LOUVER, PREP OPENING FOR NEW	
OREFRONT SYSTEM. KEEP EXISTING SILL IN PLACE. IMINUM FRAME SYSTEM TO REMAIN. REMOVE ALUMINUM HARDWARE.	
LLON METAL DOOR AND HARDWARE. KEEP HM FRAME PREP FRAME FOR INSTALLATION OF NEW INSULATED HM HARDWARE.	
ORK AT DARK BRICK VENEER WILL INCLUDE DAMADGED IVAL AND REPLACEMENT, TUCKPOINTING AND IN FOR NEW BRICK COATING SYSTEM OVER ENTIRE DARK	
LLOW METAL DOOR AND FRAME. PREP OPENING FOR N OF NEW HOLLOW METAL DOOR AND FRAME.	
OR AND HOLLOW METAL FRAME TO REMAIN. PREP FRAME FOR REFINISH. RTION OF EXISTING WALL. PREP OPENING FOR NEW DOOR	}
AS SCHEDULED. ALL EXISTING KILNS AND TURN OVER TO THE OWNER FOR REFER TO RELATED DRAWINGS FOR ADDITIONAL SCOPE.	
500FL.	
L NOTES:	
CRITICAL DIMENSIONS	-
R TO MAINTAIN THE BUILDING'S ENVELOPE INTEGRITY TO TER INFILTRATION DURING CONSTRUCTION, COORDINATE / PORARY CONSTRUCTION AS NEEDED. REFER TO	
DNS DIVISION 1 SECTION TEMPORARY FACILITIES AND	
T SET 2021-04-30	
TI SET 2021-04-30 TI SET 2021-04-30 Revisions / Submissions Date	
Revisions / Submissions 2021-6-08	
2021-6-08 Revisions / Submissions Date	
2021-6-08 Revisions / Submissions Date Image: Date <tr< td=""><td></td></tr<>	
2021-6-08Revisions / SubmissionsDateDateDateDescriptionDateDescriptionDescription34 East First StreetDayton, OH 45402937.223.650034 East First StreetDayton, OH 45402937.223.650034 East Main StreetRichmond, IN 47374765.966.3546	
2021-6-08 Revisions / Submissions Date Image: Date <tr< td=""><td></td></tr<>	
2021-6-08 Revisions / Submissions Date Date Image: Composition of the second strength of the second strengt of the second strength of the second strengt o	
2021-6-08 Date Date <td></td>	
2021-6-08 Revisions / Submissions Date Date Image: Composition of the second strength of the second strengt of the second strength of the second strengt o	
2021-6-08 Date Date <td></td>	
2021-6-08 Revisions / Submissions Date Date CORPORATED 34 East First Street Dayton, OH 45402 937.223.6500 2 East Main Street Dayton, OH 45402 937.223.6500 2 East Main Street Richmond, IN 47374 765.966.3546 CITY OF KETTERING OSEWOOD ART'S CENTER TERIOR ENVELOPE RESTORATION 2655 OLSON DRIVE	
2021-6-08 Date	
2021-6-08 Date	
2021-6-08 Revisions / Submissions Date OCCRPORATED A4 East First Street Dayton, OH 45402 937.223.6500 24 East First Street Dayton, OH 45402 937.223.6500 24 East First Street Dayton, OH 45402 937.223.6500 2 East Main Street Richmond, IN 47374 765.966.3546 CITY OF KETTERING OSEWOOD ARTS CENTER TERIOR ENVELOPE RESTORATION 2655 OLSON DRIVE KETTERING, OH 45420 ERALL DEMOLITION PLAN Oddots.00 Date 2020/04/30 Drawn Date	
2021-6-08 Revisions / Submissions Date OCCRPORATED A4 East First Street Dayton, OH 45402 937.223.6500 24 East First Street Dayton, OH 45402 937.223.6500 2 East Main Street Richmond, IN 47374 765.966.3546 CITY OF KETTERING OSEWOOD ARTS CENTER CITY OF KETTERING OSEWOOD ARTS CENTER CERSTORATION 2655 OLSON DRIVE KETTERING, OH 45420 ERALL DEMOLITION PLAN Oddots.00 Date 2020/04/30 Drawn GAD	
2021-6-08 Revisions / Submissions Date OCCRPORATED A4 East First Street Dayton, OH 45402 937.223.6500 24 East First Street Dayton, OH 45402 937.223.6500 24 East First Street Dayton, OH 45402 937.223.6500 2 East Main Street Richmond, IN 47374 765.966.3546 CITY OF KETTERING OSEWOOD ARTS CENTER TERIOR ENVELOPE RESTORATION 2655 OLSON DRIVE KETTERING, OH 45420 ERALL DEMOLITION PLAN Oddots.00 Date 2020/04/30 Drawn Date	





11

12

13

14

15

3'-6" 6'-10" PAIR PAIR SINGLE 6'-8" 126a 127a EXIST INT INT FXIST

9'-2 5/8"

G1

 $(3) \frac{1.AF02}{\text{SCALE: 1/4"} = 1'-0"}$

13

G1

108

107

4 7/8" 1 1

106

12

9'-5"

G1

11

10

2. PAINT	FINISH	DOOR SIZE.	ASSOCIATEL	7 RANSOM	MHERE APP	LICABLE. PRE	PFORP,	AINT FINISH	
					DOOR SIZ	E		D	C
DOOR NO.	EXISTING / NEM	INTERIOR / EXTERIOR	SINGLE / PAIR	WIDTH	HEIGHT	THICKNESS	TYPE	MATERIAL	
104	NEM	INT	SINGLE	3'-0"	7'-2"	1 3/4"	D2	ALUM	_
106	NEM	INT	SINGLE	3'-0"	7'-0"	1 3/4"	D2	ALUM	
107	NEM	INT	SINGLE	3'-0"	7'-0"	1 3/4"	D2	ALUM	_
108	NEM	INT	SINGLE	3'-0"	7'-0"	1 3/4"	D2	ALUM	_
109	NEM	INT	SINGLE	3'-0"	7'-0"	1 3/4"	D3	НМ	
111	NEM	INT	SINGLE	3'-0"	7'-0"	1 3/4"	D1	НМ	_
112	NEM	INT	SINGLE	3'-0"	7'-0"	1 3/4"	D2	ALUM	
113	NEM	INT	SINGLE	3'-0"	7'-0"	1 3/4"	D1	HM	_
114	NEM	INT	SINGLE	3'-0"	7'-0"	1 3/4"	D1	HM	_
									_

NOTES: 1. REFINISH DOOR I FAF AND/OR ASSOCIATED TRANSOM WHERE A

				ROOM FINISH	SCHEDULE				
			MA	ALLS					
ROOM NO.	ROOM NAME	NORTH	EAST	SOUTH	WEST	FLOORING	BASE	CEILING	REMARKS
Not Placed		1			1	I			
129	Room								
UPPER LEVEL									
101	VESTIBULE	EXISTING	EXISTING	EXISTING	EXISTING	EXISTING	EXISTING	EXISTING	
102	LOBBY	P-4, P-7	P-4, P-7	P-4, P-7	P-4, P-7	CL-1	B-1	P-1	
103	STAFF	-	-	P-4, P-7	P-4, P-7	CL-1	B-1	P-1	
104	WORK ROOM	P-4	P-4	P-4	P-4	CL-1	B-1	ACT-1	
105	OPEN OFFICE	P-4	P-4	P-4	P-4	CPT-1	B-1	ACT-1	
106	OFFICE	P-4	P-5	P-4	-	CPT-2	B-1	ACT-1	
107	OFFICE	P-4 /2	P-5	P-4	-	CPT-2	B-1	ACT-1	
108	OFFICE	-0 ^{P-4} -0	P-5	P-4	-	CPT-2	B-1	ACT-1	
109	BREAK ROOM	P-4	P-4	P-4	P-4	T-1	B-1	ACT-1	
110	PASSAGE		P-4	$\sqrt{2}$	P-4	CPT-1	B-1	ACT-1	
111	R.R.	P-4/T-2	P-4/T-2	P-5/T-1	P-4/T-2	TER-1	TER-1	EXST'G/P-2	GRIND AND POLISH TERRAZZO
112	CONFERENCE ROOM	$-\frac{1}{2}$	P-4		P-5	CPT-1	B-1	ACT-1	
113	R.R.	P-5/T-1 P-4	P-4/T-2	P-4/T-2	P-4/T-2	TER-1	TER-1	EXST'G/P-2	GRIND AND POLISH TERRAZZO
114	STORAGE	P-4	P-4	P-4	P-4	56-1	B-1	P-1	
115	I.T.	P-4	P-4	P-4	P-4	5C-1	B-1	P-1	
116	NORTH WING CORRIDOR	P-4, P-7, GLAZED CMU	CL-1	B-1/EXIST GLAZED CMU	ACT-1				
117	GALLERY 1	P-4, P-7	P-4, P-7	P-4, P-7	P-4, P-7	CL-1	B-1/EXIST GLAZED CMU	P-1	
118	GALLERY 2	P-4, P-7	P-4, P-7	P-4, P-7	P-4, P-7	CL-1	B-1/EXIST GLAZED CMU	P-1	
119	GALLERY 2 ENTRY	P-4	P-4	P-4	P-4	CL-1	B-1	ACT-1	
120	STORAGE	P-4/GLAZED CMU	P-4/GLAZED CMU	P-4/GLAZED CMU	P-4/GLAZED CMU	EXISTING	B-1/EXIST GLAZED CMU	P-1	
121	GALLERY STORAGE	P-4/GLAZED CMU	P-4/GLAZED CMU	P-4/GLAZED CMU	P-4/GLAZED CMU	EXISTING	B-1/EXIST GLAZED CMU	P-1	
122	STORAGE	P-4	P-4	P-4	P-4	EXISTING	B-1	P-1	
123	STORAGE	P-4	P-4	P-4	P-4	CL-1	B-1	P-1	
124	CHILDRENS ART	P-4/GLAZED CMU	P-4/GLAZED CMU	P-4/GLAZED CMU	P-4/GLAZED CMU	CL-1	B-1/EXIST GLAZED CMU	P-1	
125	BREEZEWAY	-		-	\sim	-	-	-	
126	WOMEN'S R.R.	P-4/GLAZED CMU	> P-5/T-1 >	P-4/GLAZED CMU	{ P-4/T-2 }	TER-1	TER-1	EXST'G/P-2	GRIND AND POLISH TERRAZZO
127	MEN'S R.R.	P-4/GLAZED CMU	P-4/T-2	P-4/GLAZED CMU	(P-5/T-1 }	TER-1	TER-1	EXST'G/P-2	GRIND AND POLISH TERRAZZO
128	JAN.	P-4	{ P-4 }	P-4	P-4 {	TER-1	TER-1	EXST'G/P-2	GRIND AND POLISH TERRAZZO
					····	2			
			2	I	DOOR SCHEDULE				

DOOR

GLAZING

TEMPERE

TEMPERED

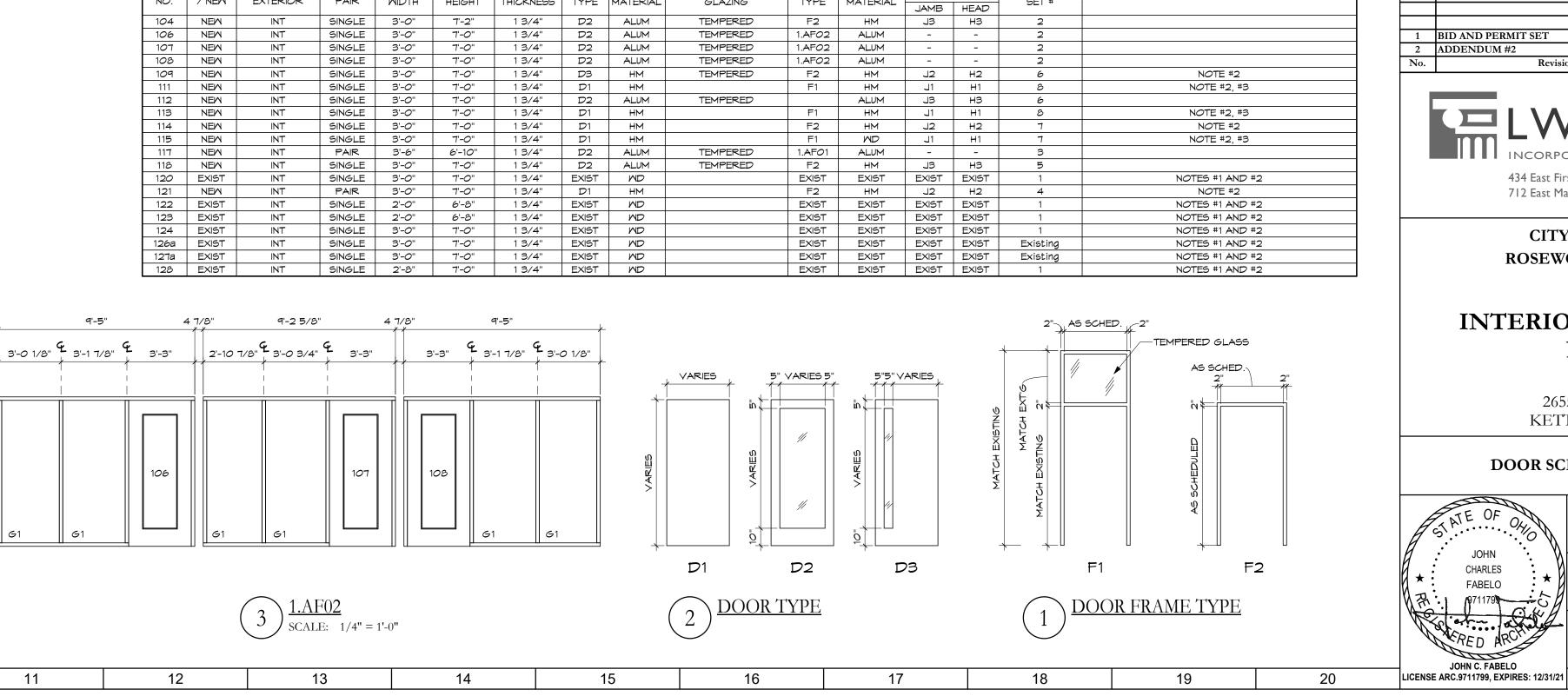
TEMPERED

TEMPERED

TEMPERED

TEMPERED

P-6	PAINT	SHERMIN WILLIAMS	NEUTRAL BACKGROUNI			TBD		EGGSHELL	
P-7	PAINT	SHERWIN WILLIAMS	GALLERY WHITE		MATCH O	WNER'S SAMPLE		FLAT SHEEN, APPLIED TO	OFG TYPE WALL
P-8	PAINT	SHERWIN WILLIAMS	DARK GREY		SW9143 CADET			NEW HANDRAILS AT RAM	IP. SEMI-GLOSS
P-9	PAINT	SHERWIN WILLIAMS	DOORS		SW6168 MODERNE WHITE			SATIN SHEEN	
PL-1	PLASTIC LAMINATE	FORMICA	CASEMORK BASE CABINE	ETS	7223C-58 NEW WHITE			MELAMINE INTERIOR SUR	FACES
PL-2	PLASTIC LAMINATE	FORMICA	CASEWORK UPPER CABIN	IETS	7223C-58 NEW WHITE			MELAMINE INTERIOR SUR	FACES
SC-1	SEALED CONCRETE							GRIND CONCRETE TO RE	EMOVE RESIDUE. SEAL
55-1	SOLID SURFACE	WILSONART	COUNTERTOPS		90775T MILK	K GLASS SPECTRA		SERVICE DESK IN MAIN E	NTRANCE LOBBY
55-2	SOLID SURFACE	FORMICA EVERFORM	COUNTERTOPS		775 L	UNA STORM		PUBLIC RESTROOMS, ST,	AFF COUNTERS
ST-1	STAIN					TBD		DARK TONE FOR RECEP	TION DESK WOOD TRIM
T-1	WALL/FLOOR TILE	DAL-TILE	12 X 24 5/16			DARK		OWNER PROVIDED. SEE	DRAWINGS FOR PATTER
T-2	WALL TILE	DAL-TILE	12 X 24 5/16			LIGHT		OWNER PROVIDED. SEE	DRAWINGS FOR PATTER
TER-1	EXISTING TERRAZZO	N/A	REFINISH					GRIND/POLISH	
TS-1	TRANSITION	TARKETT	RESILIENT @ CARPET		i	BLACK		PROVIDE AS REQUIRED	
NOM-1	WALK OFF MATERIAL	MATS INC.	SUPER NOP TILE		GRIJS	/CHARCOAL			
				ROOM FINISH SO	CHEDULE				
			MALL		CHEDULE				
ROOM NO.	ROOM NAME	NORTH	EAST MALL		CHEDULE	FLOORING	BASE	CEILING	REMARKS
	R <i>OO</i> M NAME	NORTH		_5		FLOORING	BASE	CEILING	REMARKS
ROOM NO. aced 129	ROOM NAME Room	NORTH		_5		FLOORING	BASE	CEILING	REMARKS
ced		NORTH		_5		FLOORING	BASE	CEILING	REMARKS
ced 129		EXISTING		_5		EXISTING	BASE	CEILING	REMARKS
ced 129 LEVEL	Room		EAST	_S SOUTH	WEST				REMARKS
ced 129 LEVEL 101	Room VESTIBULE	EXISTING	EAST	_S SOUTH EXISTING	WEST	EXISTING	EXISTING	EXISTING	REMARKS
2ed 129 _EVEL 101 102	Room VESTIBULE LOBBY	EXISTING	EAST	EXISTING P-4, P-7	WEST EXISTING P-4, P-7	EXISTING CL-1	EXISTING B-1	EXISTING P-1	REMARKS
129 129 LEVEL 101 102 103	Room VESTIBULE LOBBY STAFF	EXISTING P-4, P-7 -	EAST EXISTING P-4, P-7 -	_S SOUTH EXISTING P-4, P-7 P-4, P-7	WEST EXISTING P-4, P-7 P-4, P-7	EXISTING CL-1 CL-1	EXISTING B-1 B-1	EXISTING P-1 P-1	REMARKS
ced 129 LEVEL 101 102 103 104	Room VESTIBULE LOBBY STAFF WORK ROOM	EXISTING P-4, P-7 - P-4	EAST EXISTING P-4, P-7 - P-4	_S SOUTH EXISTING P-4, P-7 P-4, P-7 P-4	WEST EXISTING P-4, P-7 P-4, P-7 P-4	EXISTING CL-1 CL-1 CL-1 CL-1	EXISTING B-1 B-1 B-1 B-1	EXISTING P-1 P-1 ACT-1	REMARKS
ced 129 LEVEL 101 102 103 104 105	Room VESTIBULE LOBBY STAFF WORK ROOM OPEN OFFICE	EXISTING P-4, P-7 - P-4 P-4 P-4	EAST EXISTING P-4, P-7 - P-4 P-4 P-4	_S SOUTH EXISTING P-4, P-7 P-4, P-7 P-4 P-4 P-4	WEST EXISTING P-4, P-7 P-4, P-7 P-4 P-4 P-4	EXISTING CL-1 CL-1 CL-1 CL-1 CPT-1	EXISTING B-1 B-1 B-1 B-1 B-1	EXISTING P-1 P-1 ACT-1 ACT-1	REMARKS
2ed 129 EVEL 101 102 103 104 105 106	Room VESTIBULE LOBBY STAFF WORK ROOM OPEN OFFICE OFFICE	EXISTING P-4, P-7 - P-4 P-4 P-4 P-4 P-4 P-4	EAST EXISTING P-4, P-7 - P-4 P-4 P-4 P-5	_S SOUTH EXISTING P-4, P-7 P-4, P-7 P-4 P-4 P-4 P-4 P-4	WEST EXISTING P-4, P-7 P-4, P-7 P-4 P-4 P-4 -	EXISTING CL-1 CL-1 CL-1 CPT-1 CPT-2	EXISTING B-1 B-1 B-1 B-1 B-1 B-1 B-1	EXISTING P-1 P-1 ACT-1 ACT-1 ACT-1 ACT-1	REMARKS
129 129 101 102 103 104 105 106 107	Room VESTIBULE LOBBY STAFF WORK ROOM OPEN OFFICE OFFICE OFFICE	EXISTING P-4, P-7 - P-4 P-4 P-4 P-4	EAST EXISTING P-4, P-7 - P-4 P-4 P-4 P-5 P-5	_S SOUTH EXISTING P-4, P-7 P-4, P-7 P-4, P-7 P-4 P-4 P-4 P-4 P-4 P-4 P-4	WEST EXISTING P-4, P-7 P-4, P-7 P-4 P-4 P-4 -	EXISTING CL-1 CL-1 CL-1 CPT-1 CPT-2 CPT-2	EXISTING B-1 B-1 B-1 B-1 B-1 B-1 B-1 B-1	EXISTING P-1 P-1 ACT-1 ACT-1 ACT-1 ACT-1 ACT-1	REMARKS



FRAME

НМ

ALUM ALUM

ALUM HM HM ALUM HM HM HM HM

TYPE MATERIAL

F2

1.AF02

1.AF02

1.AF02

F2

F2

DETAILS

JAMB HEAD

H2

H1 H3

H1

H2

HARDWARE

SET #

6

REMARKS

NOTE #2

NOTE #2, #3

NOTE #2, #3

APPLICABLE.	PREP	FOR	PAINT	FINISH

	FINISH MATERIAL SCHEDULE							
CODE	MATERIAL	MANUFACTURER	DESCRIPTION / PATTERN	COLOR / MATERIAL	REMARKS			
CT-1	ACOUSTICAL CEILING TILE	ARMSTRONG	2X2 TEGULAR	WHITE	AS SPECIFIED			
B-1	BASE	OWNER PROVIDED	RUBBER	DARK GREY				
CL-1	CEMENTITIOUS LEVELER	SCHONOX	EXPOSED, CEMENTITIOUS	TINT TO MATCH SW6233 SAMOVAR SILVER, WITH APPLIED SEALER	APPLIED OVER SLAB OR EXISTING VAT TILE			
PT-1	CARPET	INTERFACE	CARPET TILE	105892 TURTLE BAY	SECOND STORY COLLECTION			
PT-2	CARPET	INTERFACE	CARPET TILE	105881 SOHO	SECOND STORY COLLECTION			
IR-1	HAND RAIL		PAINTED STEEL	SW9143 CADET	P8 PAINT			
P- 1	PAINT	SHERMIN WILLIAMS	EXPOSED STRUCTURE/DECK	SW6232 MISTY	SATIN SHEEN			
P-2	PAINT	SHERMIN WILLIAMS	CEILINGS/BULKHEADS	SW6168 MODERNE WHITE	EGGSHELL			
P-3	PAINT	SHERMIN WILLIAMS	HM DOOR FRAMES/TRANSOM PNLS	SW6233 SAMOVAR SILVER	SEMI-GLOSS			
P-4	PAINT	SHERMIN WILLIAMS	WALL	SW6168 MODERNE WHITE	EGGSHELL			
P-5	PAINT	SHERMIN WILLIAMS	WALL ACCENT	SW6307 FINE WINE	EGGSHELL			
P-6	PAINT	SHERMIN WILLIAMS	NEUTRAL BACKGROUND	TBD	EGGSHELL			
P-7	PAINT	SHERMIN WILLIAMS	GALLERY WHITE	MATCH OWNER'S SAMPLE	FLAT SHEEN, APPLIED TO FG TYPE WALL			
P-8	PAINT	SHERMIN MILLIAMS	DARK GREY	SW9143 CADET	NEW HANDRAILS AT RAMP. SEMI-GLOSS			
P-9	PAINT	SHERMIN MILLIAMS	DOORS	SW6168 MODERNE WHITE	SATIN SHEEN			
PL-1	PLASTIC LAMINATE	FORMICA	CASEWORK BASE CABINETS	7223C-58 NEW WHITE	MELAMINE INTERIOR SURFACES			
°L-2	PLASTIC LAMINATE	FORMICA	CASEWORK UPPER CABINETS	7223C-58 NEW WHITE	MELAMINE INTERIOR SURFACES			
5C-1	SEALED CONCRETE				GRIND CONCRETE TO REMOVE RESIDUE. SEAL			
55-1	SOLID SURFACE	WILSONART	COUNTERTOPS	90775T MILK GLASS SPECTRA	SERVICE DESK IN MAIN ENTRANCE LOBBY			
5-2	SOLID SURFACE	FORMICA EVERFORM	COUNTERTOPS	775 LUNA STORM	PUBLIC RESTROOMS, STAFF COUNTERS			
5T-1	STAIN			TBD	DARK TONE FOR RECEPTION DESK WOOD TRIM			
T-1	WALL/FLOOR TILE	DAL-TILE	12 X 24 5/16	DARK	OWNER PROVIDED. SEE DRAWINGS FOR PATTERN			
T-2	MALL TILE	DAL-TILE	12 X 24 5/16	LIGHT	OWNER PROVIDED. SEE DRAWINGS FOR PATTERN			
ER-1	EXISTING TERRAZZO	N/A	REFINISH		GRIND/POLISH			
TS-1	TRANSITION	TARKETT	RESILIENT @ CARPET	BLACK	PROVIDE AS REQUIRED			
10M-1	WALK OFF MATERIAL	MATS INC.	SUPER NOP TILE	GRUS/CHARCOAL				

2

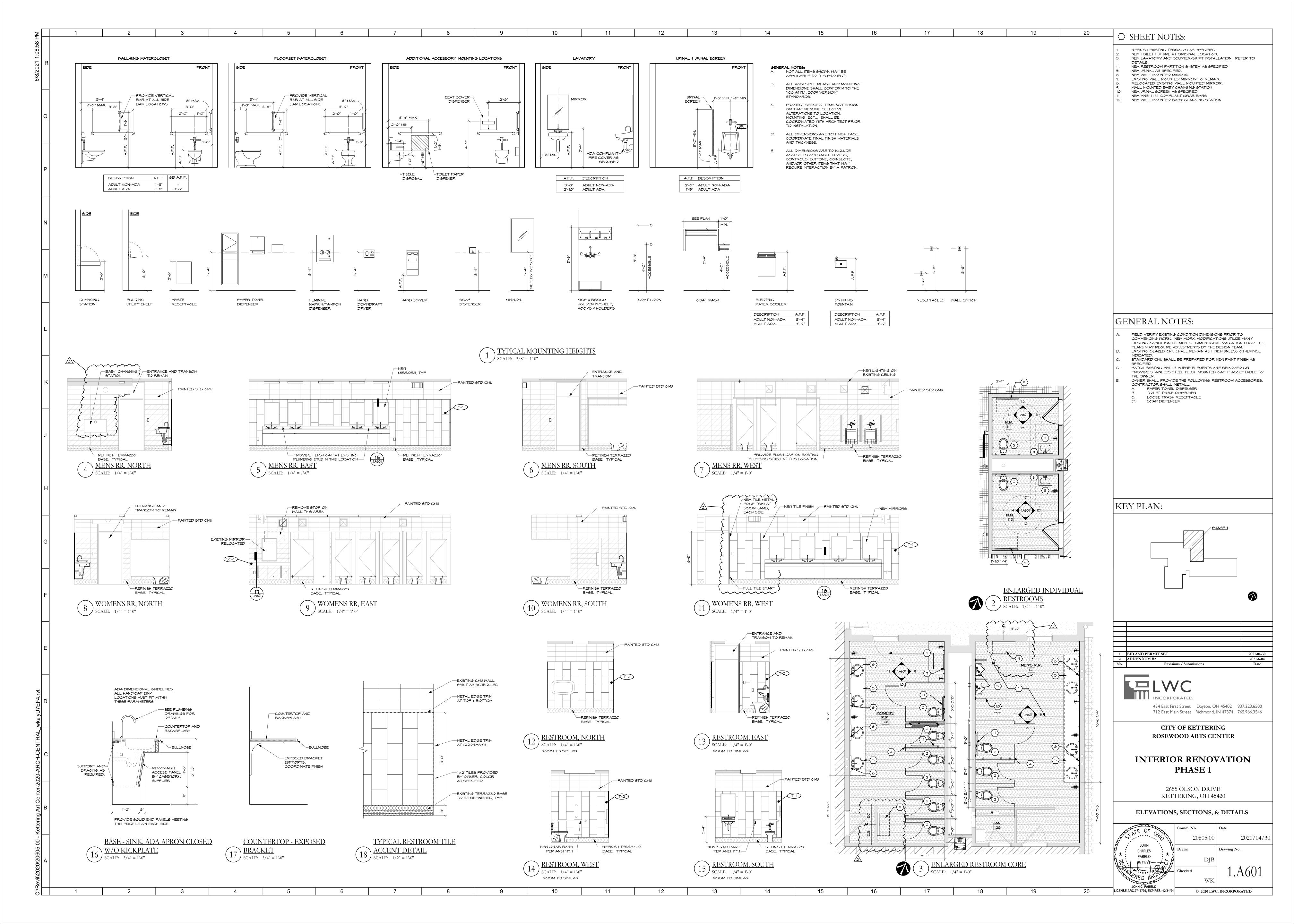
GE	ENERA
A.	EXISTING FLO

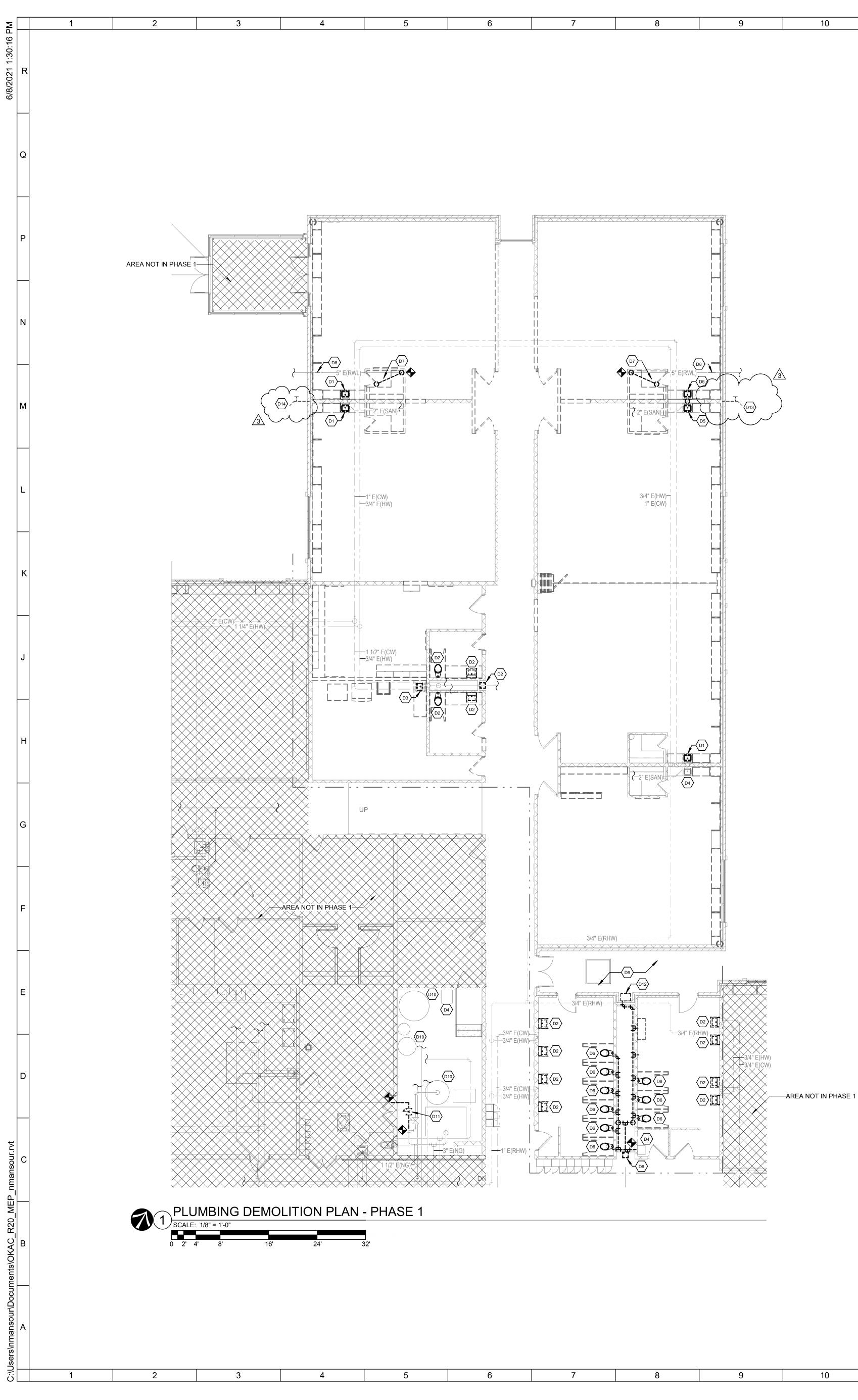
© 2020 LWC, INCORPORATED

16	17	18	19	20

GENERAL NOTES:	
A. EXISTING FLOOR SURFACE SHALL REMAIN IN MANY INST. CONTRACTOR SHALL INCLUDE NECESSARY FLOOR PRE	
 REQUIRED FOR THE NEW FINISH AS SPECIFIED. B. CONTRACTOR SHALL REPAIR CMU WALL SURFACES AS I AFTER DEMOLITION OPERATIONS TO MATCH OWNERS M FINAL PAINT FINISH. 	
C. EXISTING GLAZED CMU SHALL REMAIN AS THE FINAL FIN INSTANCES EXCEPT WHERE BEING COVERED BY ADDITIC CONSTRUCTION OR OTHER FINISHES APPLIED OVERTOP	ONAL WALL
 D. STANDARD CMU SHALL BE PAINTED UNLESS NOTED OTH E. EXISTING AND NEW DOOR FRAMES SHALL BE PAINTED A MATERIAL SCHEDULE. F. REPAIR ALL EXISTING WOOD DOORS AND WOOD TRANS 	AS PER THE
 REFAIR ALL EXISTING WOOD DOORS AND WOOD TRANS PREPARATION FOR A NEW PAINT FINISH AS SPECIFIED. G. ALL NEW GLAZING IN NEW DOORS/SIDELITES/TRANSOMS TEMPERED. EXISTING GLAZING IN DOORS/SIDELITES/TR 	S SHALL BE
REMAIN SHALL BE RETAINED AND DOES NOT REQUIRE F H. EXISTING DOORS ARE TYPICALLY HAVING LOCKSETS RI PROVIDE A LEVER HANDLE. HINGES AND OTHER HARDI	EPLACED TO MARE
TYPICALLY WILL REMAIN. REFER TO DOOR SCHEDULE / HARDWARE SPECIFICATION.	AND
I BID AND PERMIT SET 2 ADDENDUM #2	2021-04-30
	2021-04-30 2021-6-08 Date
2 ADDENDUM #2 No. Revisions / Submissions	2021-6-08
2 ADDENDUM #2	2021-6-08
2 ADDENDUM #2 No. Revisions / Submissions	2021-6-08 Date 937.223.6500
2 ADDENDUM #2 No. Revisions / Submissions	2021-6-08 Date 937.223.6500
2 ADDENDUM #2 No. Revisions / Submissions Image: Composition of the second sec	2021-6-08 Date 937.223.6500
2 ADDENDUM #2 No. Revisions / Submissions FERENCE INCORPORATED 434 East First Street Dayton, OH 45402 712 East Main Street Richmond, IN 47374 CITY OF KETTERING ROSEWOOD ART'S CENTER	2021-6-08 Date 937.223.6500 765.966.3546
2 ADDENDUM #2 No. Revisions / Submissions FEEELWC INCORPORATED 434 East First Street Dayton, OH 45402 712 East Main Street Richmond, IN 47374 CITY OF KETTERING ROSEWOOD ARTS CENTER INTERIOR RENOVATIO	2021-6-08 Date 937.223.6500 765.966.3546
2 ADDENDUM #2 No. Revisions / Submissions FERENCE INCORPORATED 434 East First Street Dayton, OH 45402 712 East Main Street Richmond, IN 47374 CITY OF KETTERING ROSEWOOD ART'S CENTER	2021-6-08 Date 937.223.6500 765.966.3546
2 ADDENDUM #2 No. Revisions / Submissions FEEELWC INCORPORATED 434 East First Street Dayton, OH 45402 712 East Main Street Richmond, IN 47374 CITY OF KETTERING ROSEWOOD ARTS CENTER INTERIOR RENOVATIO	2021-6-08 Date 937.223.6500 765.966.3546
2 ADDENDUM #2 No. Revisions / Submissions Revisions / Submissions INCORPORATED 434 East First Street Dayton, OH 45402 712 East Main Street Dayton, OH 45402 CITY OF KETTERING ROSEWOOD ARTS CENTER INTERIOR RENOVATIO PHASE 1 2655 OLSON DRIVE KETTERING, OH 45420	2021-6-08 Date 937.223.6500 765.966.3546
2 ADDENDUM #2 No. Revisions / Submissions Revisions / Submissions INCORPORATED 434 East First Street Dayton, OH 45402 712 East Main Street Dayton, OH 45402 Richmond, IN 47374 CITY OF KETTERING ROSEWOOD ARTS CENTER INTERIOR RENOVATIO PHASE 1 2655 OLSON DRIVE KETTERING, OH 45420 DOOR SCHEDULE & DETAILS	2021-6-08 Date 937.223.6500 765.966.3546
2 ADDENDUM #2 No. Revisions / Submissions Revisions / Submissions INCORPORATED 434 East First Street Dayton, OH 45402 712 East Main Street Richmond, IN 47374 CITY OF KETTERING ROSEWOOD ARTS CENTER INTERIOR RENOVATIO PHASE 1 2655 OLSON DRIVE KETTERING, OH 45420 DOOR SCHEDULE & DETAILS MOR SCHEDULE & DETAILS	2021-6-08 Date
2 ADDENDUM #2 No. Revisions / Submissions Revisions / Submissions INCORPORATED 434 East First Street Dayton, OH 45402 712 East Main Street Dayton, OH 45402 Richmond, IN 47374 CITY OF KETTERING ROSEWOOD ARTS CENTER INTERIOR RENOVATIO PHASE 1 2655 OLSON DRIVE KETTERING, OH 45420 DOOR SCHEDULE & DETAILS	2021-6-08 Date
2 ADDENDUM #2 No. Revisions / Submissions Revisions / Submissions EXEC 434 East First Street Dayton, OH 45402 712 East Main Street Richmond, IN 47374 CITY OF KETTERING ROSEWOOD ARTS CENTER INTERIOR RENOVATION ROSEWOOD ARTS CENTER INTERIOR RENOVATION PHASE 1 2655 OLSON DRIVE KETTERING, OH 45420 DOOR SCHEDULE & DETAILS Of OLION JOHN OHN OLION No. Date DIJB	2021-6-08 Date




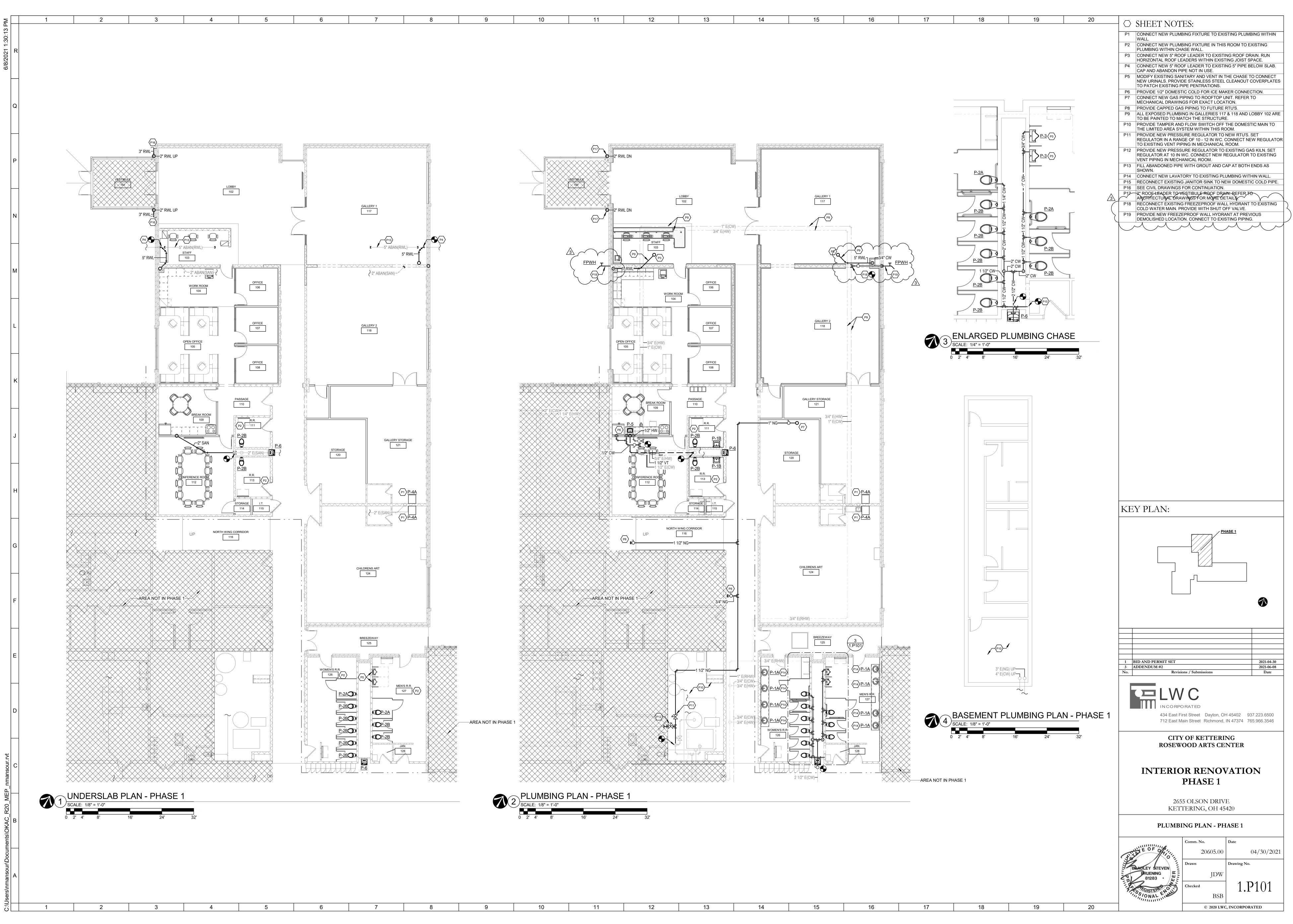




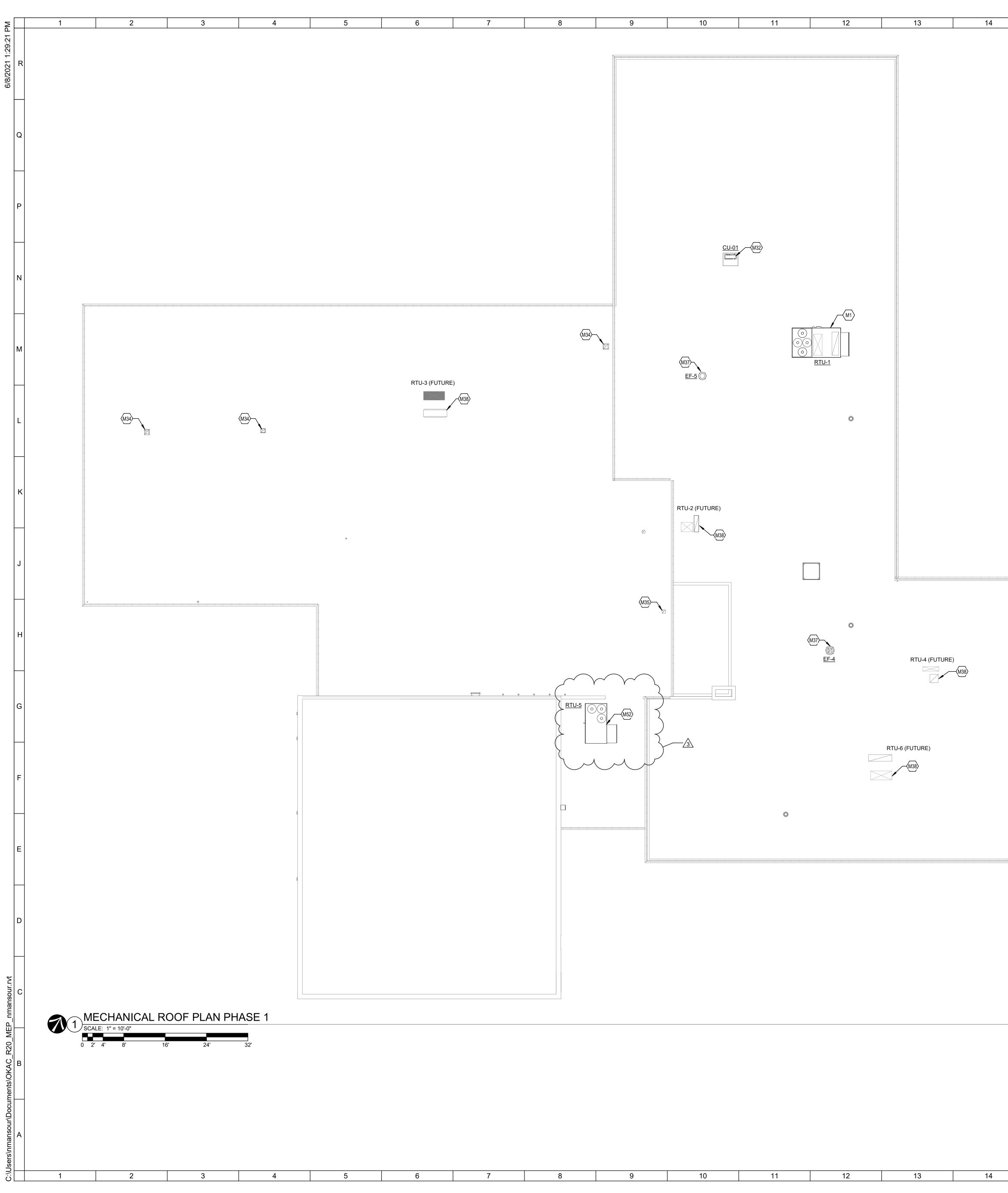
	15		16		17		18	19	2	20	SHEET NC
											D1 DEMO EXISTING PL
											D2 DEMO EXISTING PL FIXTURE TO BE INS D3 DEMO EXISTING SI
											D4 EXISTING PLUMBIN D5 DEMO EXISTING PL OPENING. CAP SAN
											D6 DEMO EXISTING PL
											FOR NEW PIPING F AS SHOWN. D7 DEMO EXISTING RC
											SLAB. CAP PLUMBI FOR RECONNECTION D8 DEMO EXISTING RC
											CAP SECTION BELC 1.P101.
											D9 VERIFY THAT NO D EXISTING BREEZEN EXISTING PLUMBIN
											D10 EXISTING HOT WAT SOFTENER TO REM D11 DEMO EXISTING PF
											MAINTAIN GAS PLU
										(SANITARY PIPING EXISTING DOMEST D13 DEMO EXISTING CC
										5	HYDRANT BACK TO D14 DEMO EXISTING FF REMAIN FOR RECO
										3	
											KEY PLAN:
											1 BID AND PERMIT SET
											3 ADDENDUM #2 No. Re
											434 Eas
											712 Eas
											CI' ROSE
											INTERI
											KE
											PLUMBING D
											WELLE OF OF OF OF OF OF
											BRADLEY STEVEN BRUENING 81283
											SIGISTERED NGLI
	15	Г	16	Г	17	1	18	19	_	20	

15	16	17	18	19	20

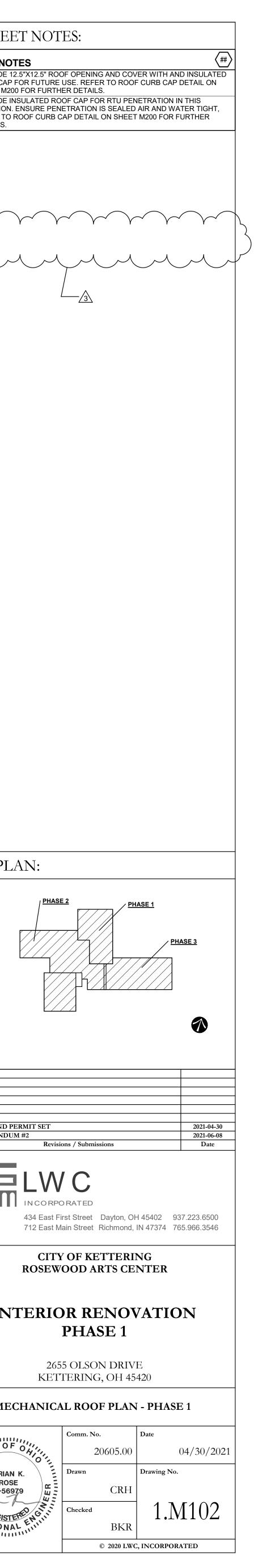


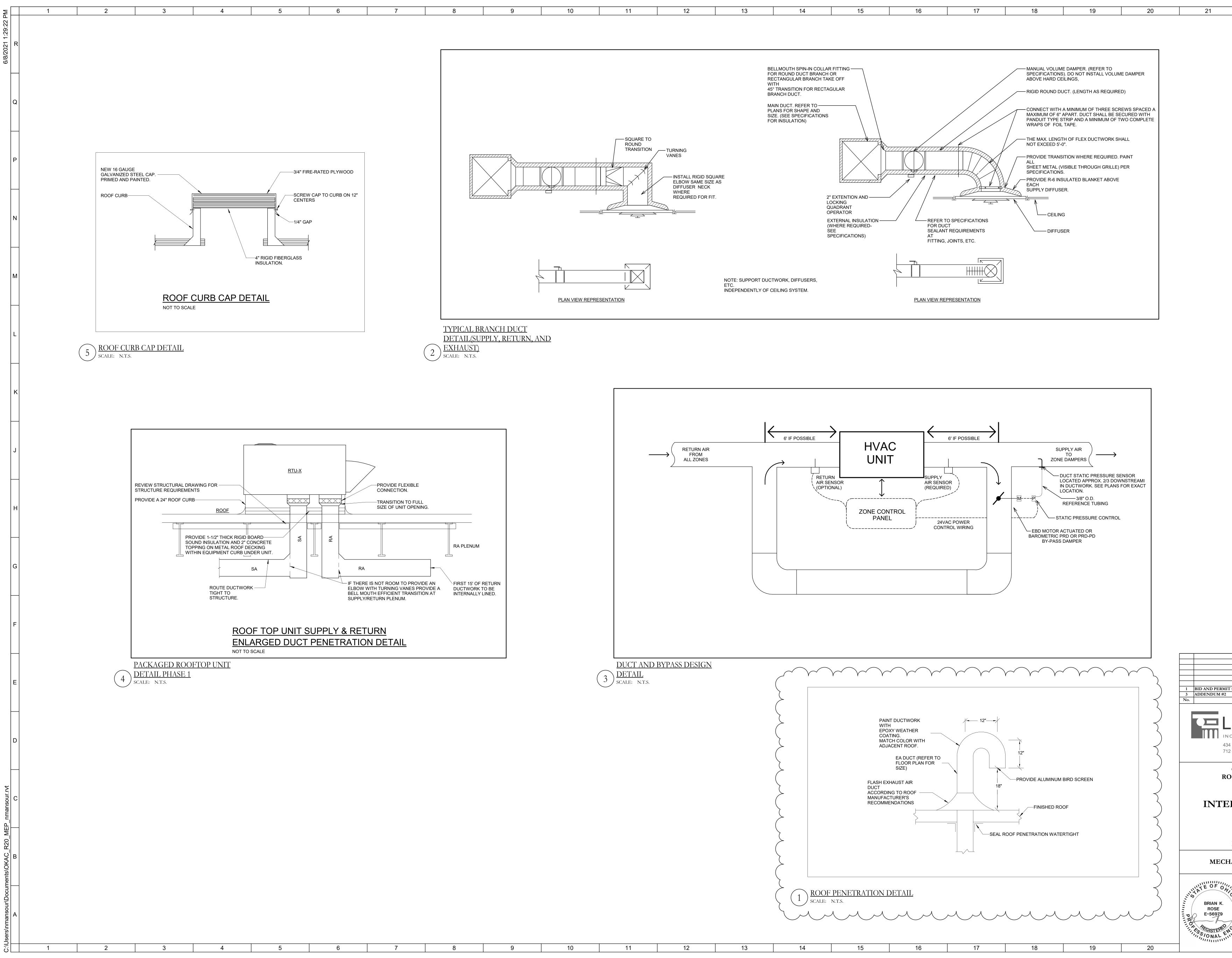


15	16	17	18	19



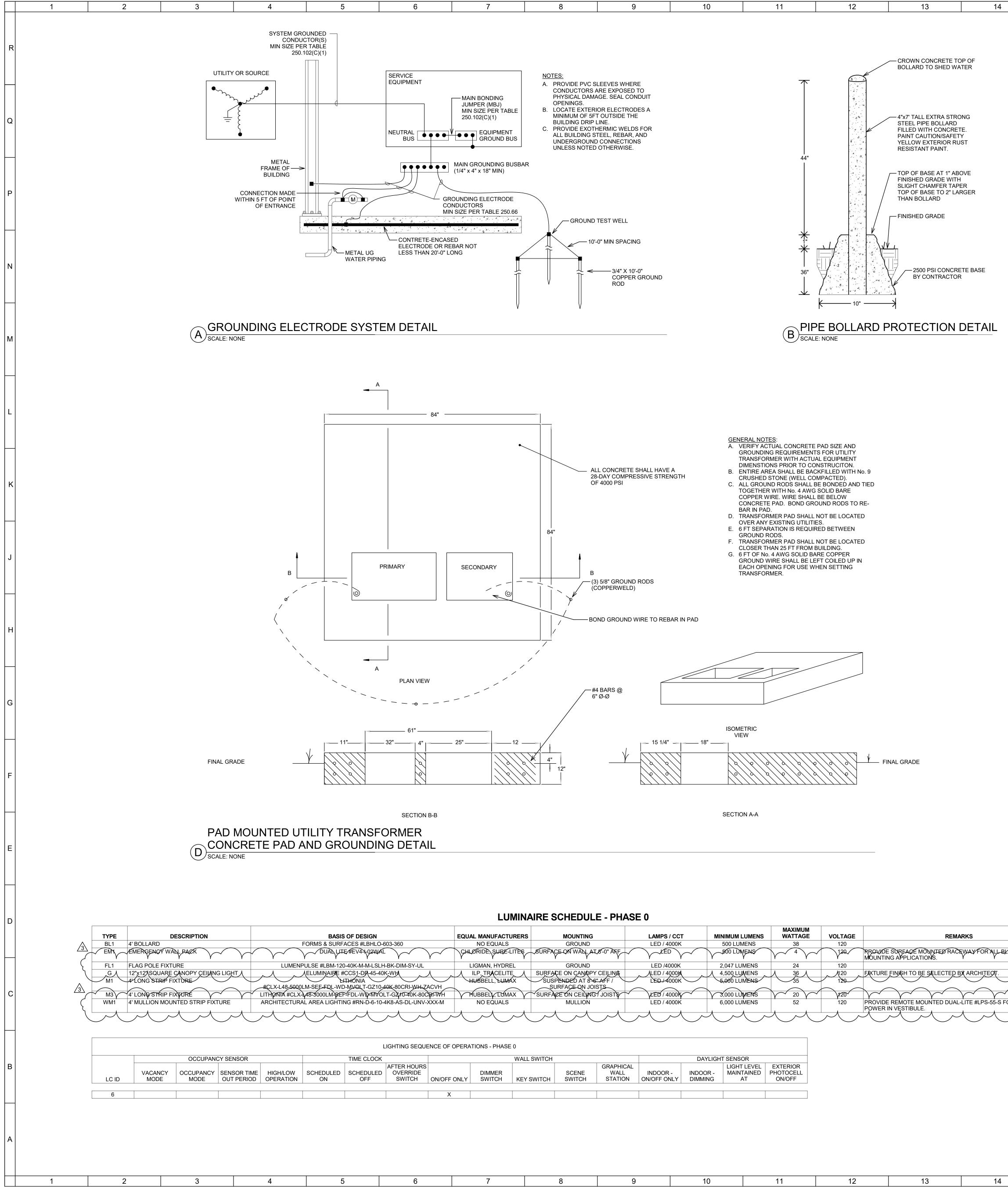
 15	16	17	18	19	20	
			· · · · · · · · · · · · · · · · · · ·	GED ROOFTC	·	- SHEET N TAGGED NOTES M35 PROVIDE 12.5"X1
			MARK MANUF RTU-1 CA	PHASE 1 ACTURER MODEL # RRIER 48LCDA17A3M5	ROOF CURB (IN) 14	ROOF CAP FOR F SHEET M200 FOR M38 PROVIDE INSULA LOCATION. ENSU REFER TO ROOF
			PACKA	GED ROOFTC PHASE 2	P UNIT	DETAILS.
			RTU-3 CAI	RRIER 48LCDA12A2M5 RRIER 48LCFA20A3M5	14	
				RRIER 48LCEA24A2M5 GED ROOFTC PHASE 3	·	
				ACTURER MODEL # RRIER 48LCEA12A3M5		
			* HVAC C	RRIER 48LCDA12A2M5	RTO	
			INSTALL	SE ROOF CU THEM FOR A IN PHASE 0-1	LL FUTURE	
				ILES ON THIS OR ON WHAT		
0			0			
						KEY PLAN
0			٥			
						1 BID AND PERMIT
						3 ADDENDUM #2 No.
						434 712
						RC
						INTE
						MECHA
						THE OF OH
						BRIAN K. ROSE E-56979
 45	40	47		40		FIT ASSIGNAL EN
15	16	17	18	19	20	





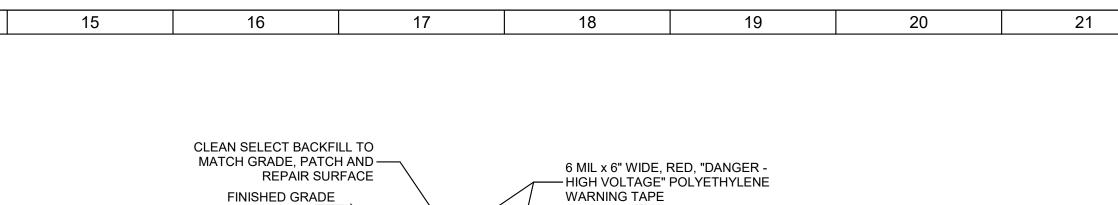
7	8	0	10	11	10	10	
1	8	9	10	1.1	12	13	1

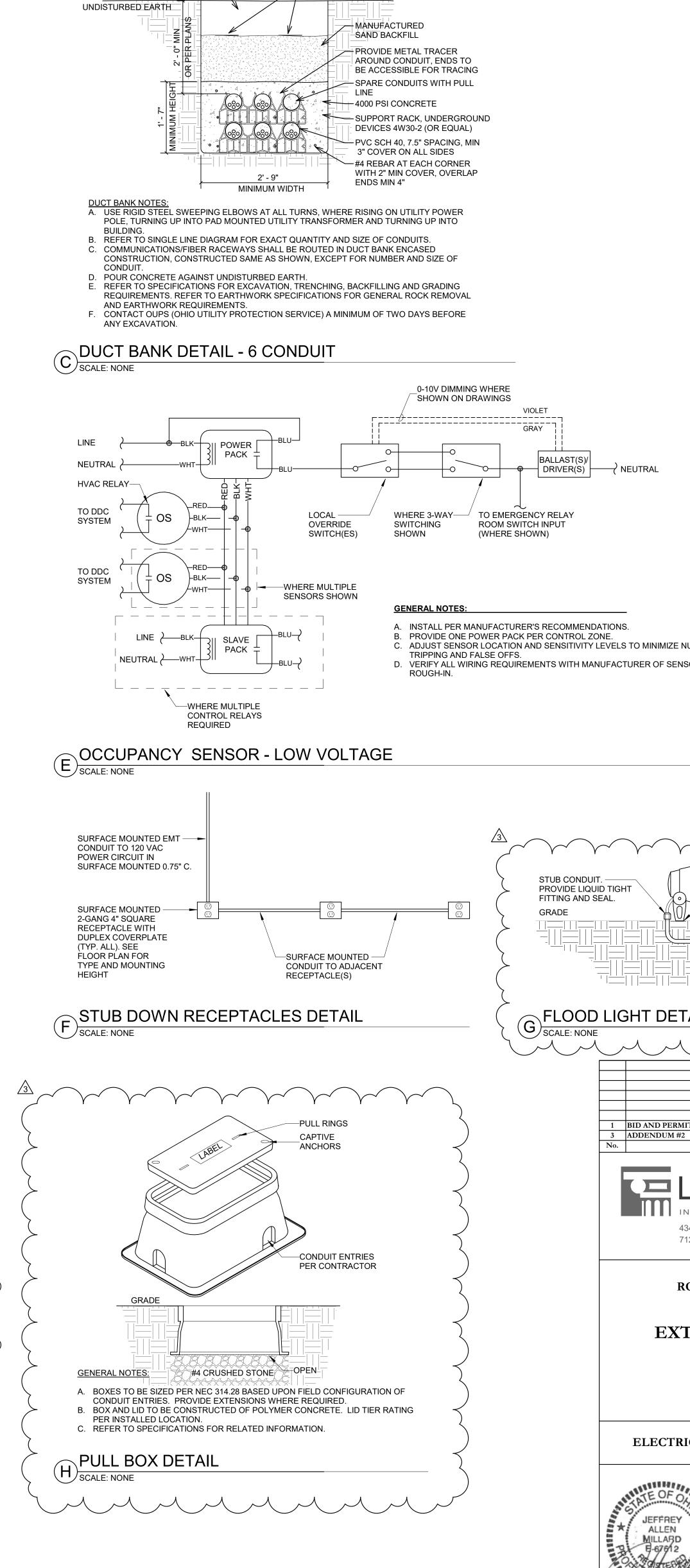
			2021.04.20
1IT SET 2			2021-04-30 2021-06-08
Revisio	ons / Submissions		Date
ROSEW E RIC	OF KETTERIN OOD ARTS CE	NTER	N
	PHASE 1	F	
	5 OLSON DRIV FERING, OH 45		
HANIC	CAL DETAILS -	PHASE 1	l
110	Comm. No.	Date	
H 111	20605.00		04/30/2021
R	Drawn CRH	Drawing No.	
NEE	Checked	1 1	
NOT IN	BKR	1 . ⊥V	1200
	© 2020 LWC	, INCORPOR	ATED



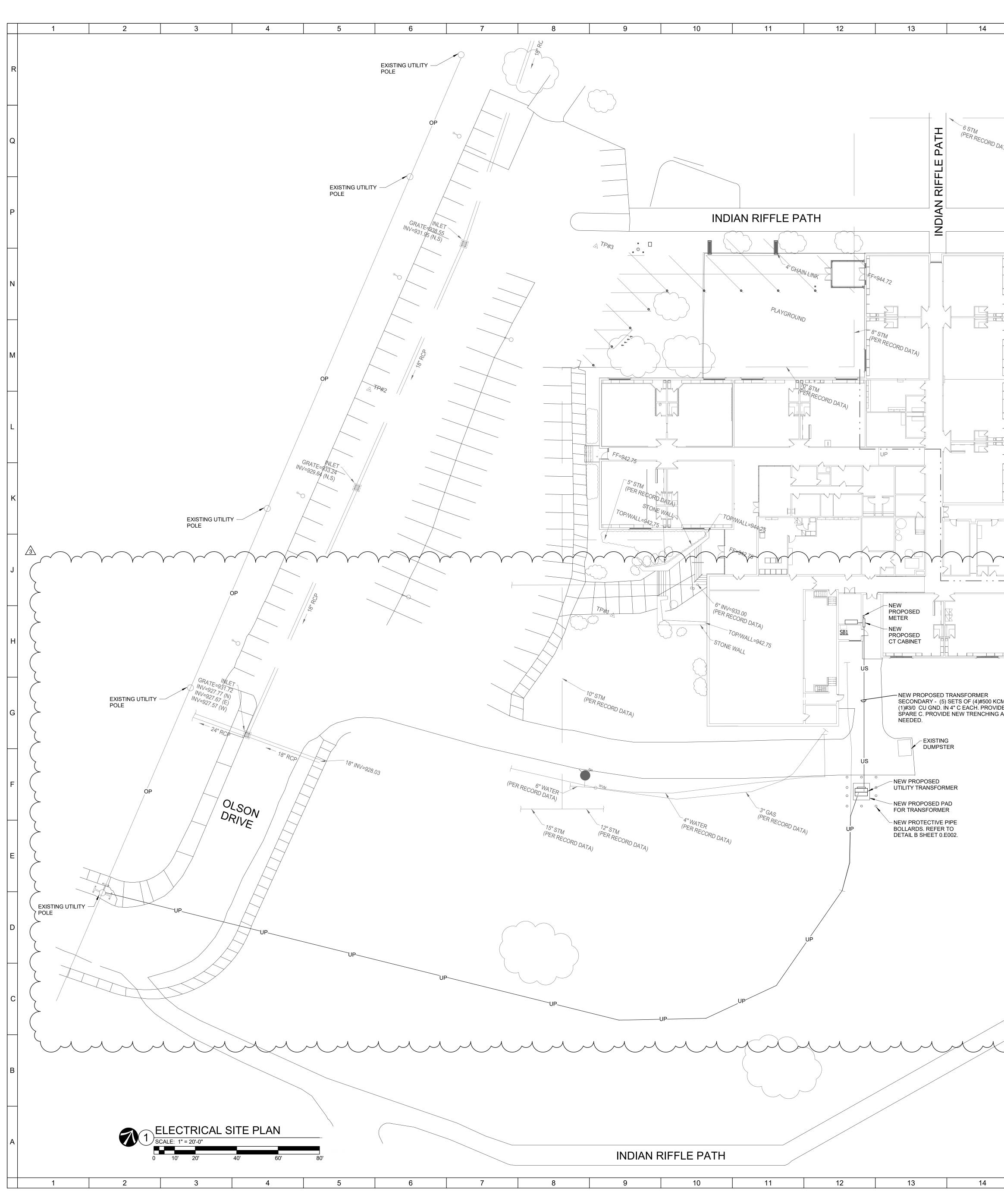
AL MANUFACTURERS	MOUNTING	LAMPS / CCT	MINIMUM LUMENS	MAXIMUM WATTAGE	VOLTAGE	REMARKS
NO EQUALS	GROUND	LED / 4000K	500 LUMENS	38	120	
ORIDE, SUBE-LITES	SURFACE ON WALL AT 8-0" ARF	LED /	500 LUMENS		120	RROVIDE SURFACE MONNTED RACEWAY FOR ALL BLOCK WALL MOUNTING APPLICATIONS.
LIGMAN, HYDREL	GROUND	LED /4000K	2,047 LUMENS	24	120	
ILP, TRACELITE	SURFACE ON CANOPY CEILING SUSPENDED AT 8-6" AFF /	LED / 4000k	4,500 LUMENS 5,000 LUMENS		120	FIXTURE FINISH TO BE SELECTED BY ARCHITEOT.
	SURFACE ON JOISTS	VED / 4000k	3,000 LUVIENS	20	120	
NO EQUALS	MULLION	LED / 4000K	6,000 LUMENS	52	120	PROVIDE REMOTE MOUNTED DUAL-LITE #LPS-55-S FOR EMERGENCY
						POWER IN VESTIBULE.

TIONS - PHASE	0						
	WALL SWITCH				DAYLIGH	SENSOR	
DIMMER SWITCH	KEY SWITCH	SCENE SWITCH	GRAPHICAL WALL STATION	INDOOR - ON/OFF ONLY	INDOOR - DIMMING	LIGHT LEVEL MAINTAINED AT	EXTERIOR PHOTOCELL ON/OFF



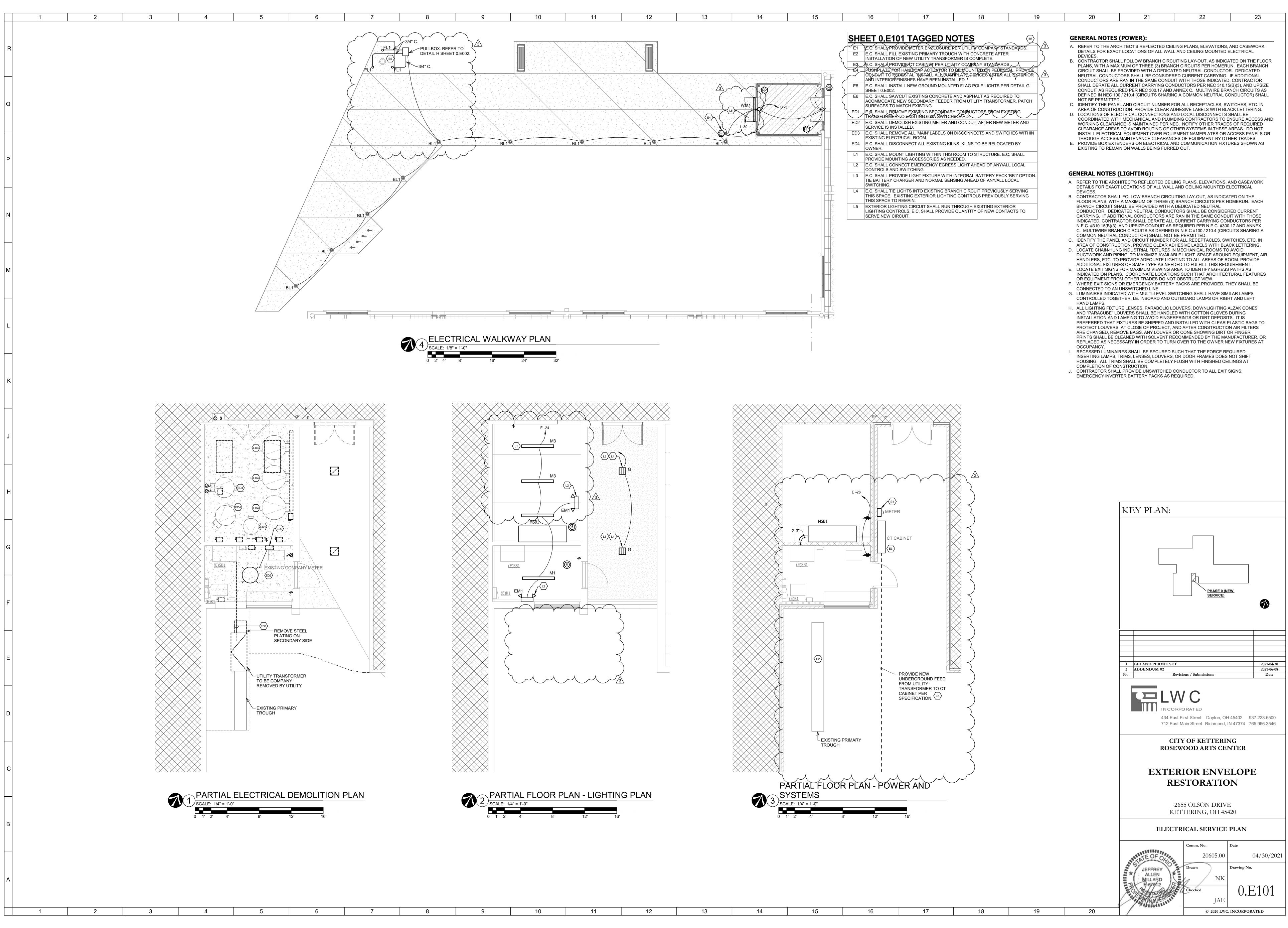


NUISANCE	E		
ISOR PRIC	R TO		
\frown	\frown \frown	\frown	
\sim \sim		\sim γ	
\neg	∠−PROVIDE HARDWA		\leq
	MOUNTING ACCOR		
	MANUFACTURER RECOMMENDATION	NS	ς Ι
<u> </u>		~	<u>ک</u> ا
<u> </u> _ 			ζ
_ <u></u> 		_)
<u></u> = =	REQUIRED		ξ
)
TAIL		×	ξ
41 888)
\bigvee	$\$		
AIT SET			2021-04-30
2	ons / Submissions		2021-06-08 Date
	-		
ROSEW	OF KETTERI OOD ARTS CE	NTER	
	IOR ENVE STORATIC		1
	5 OLSON DRIV TERING, OH 45		
RICAL I	DETAILS AND S	SCHEDU	LES
		Date	
*•	Comm. No.		<i>,</i>
	Comm. No. 20605.00	(04/30/2021
		(Drawing No.	04/30/2021
	20605.00		04/30/2021
	20605.00 Drawn NK	Drawing No.	
	20605.00 Drawn NK Checked	Drawing No.	204/30/2021 2002
	20605.00 Drawn NK Checked JAE	Drawing No.	2002
	20605.00 Drawn NK Checked JAE	Drawing No.	2002



	15 16 17 18	19 2 SITE U	0 JTILITIES	21
]/[]	EXISTING / NEW
			•	FIRE HYDRANT
			Q	POLE MOUNTED AREA
			OP	OVERHEAD PRIMARY
			—UP——	
ORD DATAL			—US——	UNDERGROUND SECC
		ELECTR A. SITE VERIF B. DO NU DIME C. CONT C. CONT D. WHEN THE C PREM E. FEDEL REQU F. PLANI MUNI WEEK DEVEL INCOL ANTIC INSUF G. LOCA BUILL DIAG EXIST EXTRI EXIST RELA' RELA' NUTH REQU MUNI REQU R	US PLAN IS GENERA TED UTILITY LCO OT SCALE FROM NSIONS. RACTOR SHALL RACTOR SHALL RACTOR SHALL NITERRUPTION CONTRACTOR (S) IUM TIME AS NE RAL, STATE, LOO INTERRUPTION CONTRACTOR (S) IUM TIME AS NE RAL, STATE, LOO INEMENTS APPE NED INTERRUPT CIPALITY OR UT CIPALITY OR UT CIPALITY OR UT CIPALITY OR UT CIPALITY OR UT ING UTILITIES EME CARE IN THE TIONS, DEPTHS DINGS, ETC. INDE RAMMATIC ONLINE ING UTILITIES EME CARE IN THE TIONS, DEPTHS DINGS, ETC. INDE RAMMATIC ONLINE ING UTILITIES EME CARE IN THE ING SERVICE. TIVE TO NATURA ALL FEDERAL, S CONTRACTOR UTIL IREMENTS. UTI CIPALITY OR UTIL IREMENTS. UTI CIPALITY OR UTIL ING UTILITIES NE OSAL INDICATE ALL ALL OF THE RACTOR SHALL IS PROJECT AS OCATIONS OF UC CONTRACTOR WILL IN CONTRACTOR WILL NE ON AND DEV ING UTILITIES CONTRACTOR WILL IN CONTRACTOR WILL IN C	UNDERGROUND SECC UNDERGROUND SECC UNDERGROUND SECC ATED FOR INFORMATION CATIONS CAN BE GENER MECHANICAL AND ELEC CUT AND PATCH ALL PAY REPAIR ALL LANDSCAPIN N OF AN EXISTING UTILI SHALL WORK CONTINUC EDED AT NO INCREASE CAL, MUNICIPALITY, AND LY UNLESS EXCEEDED BY TION OF ANY SERVICE SH TILITY COMPANY, THE AR OF ANTICIPATED INTERRU REED UPON BETWEEN TH THE OWNER OR ANY AFF CES REQUIRED FROM THE DO NOT DELAY WORK. MATERIAL TYPES, ELEV/ DICATED ON THESE DRAW Y AND ARE SUBJECT TO S LOCATIONS MAY VARY (HE COURSE OF THEIR WC FOR SAFETY PURPOSES, I AL GAS AND ELECTRICAL STATE, AND/OR LOCAL RI LITIES SHALL ALSO BE IN TILITY COMPANY STANDA L APPLY. IF ANY VARIATIO PRESENTATIVE. CONTRACTO NEW UTILITIES WITHOU PATCH AND REPAIR ALL REQUIRED. UTILITIES SHOWN WITHI /ILL BE RESPONSIBLE FOR ITIES. THE CONTRACTO NEW UTILITIES WITHOU PATCH AND REPAIR ALL REQUIRED. UTILITIES SHOWN WITHI /ILL PROVIDE ALL NECESS FROM DAMAGE DURING O IS REQUIRED TO WORK IOR TO DIGGING. IN THE IMMEDIATELY NOTIFY TH /ILL PROVIDE ALL NECESS FROM DAMAGE DURING O IS REQUIRED TO WORK IOR TO DIGGING. IN THE IMMEDIATELY NOTIFY TH /ILL PROVIDE ALL NECESS FROM DAMAGE DURING O IS REQUIRED TO WORK IO FUNISH SUCH EQUIPL PAY ALL TAP FEES, UTILI /ELOPMENT CHARGES. RE ROVIDE STAKING DATA IN
R DO KCMIL CU ROVIDE (1) 4 HING AS		19 2		811 OR 1-800-362-2764 TILITY LOCATIONS PRIOR ITRACTOR OR SUBCONTR EXCAVATION ON THIS POBTAIN AN AUTHO DETAIN AN AUTHO I BID AND PERMIT 3 ADDENDUM #2 No. I BID AND PERMIT 3 ADDENDUM #2 No. EXTI F ELECT

	00	Ι	00
	22		23
REA LI	GHT		
RY RIMAF	۲Y		
ECON	DARY		
	PURPOSES ONLY. A COMPLE		
LECTR	ED ONCE ALL INFORMATION ICAL DRAWINGS. FIELD VER MENT, CURBING, ETC. AS RE	LIFY REQUIRE	Ð
APING TILITY	THAT IS DAMAGED IN THE (OR SERVICES IS PLANNED (SLY AS NEEDED TO RESTOR	Course of H Dr occurs A	IS WORK. CCEDENTALLY,
ND U BY TH	THE CONTRACT PRICE. TILITY COMPANY CODES, RU HIS DESIGN. L BE COORDINATED WITH T	·	
e arch Rrup1 I the I	HITECT, AND THE BUILDING TION. A SCHEDULE FOR THE PARTIES MENTIONED TO AV	OPERATORS SE OUTAGES OID UNNECE	AT LEAST ONE SHALL BE SSARY
THEM	TED PARTY. NOTIFY THE UT AT LEAST TWO WEEKS IN A IONS, ETC. OF ALL APPURTE	DVANCE IN V	WRITING AND
rawin Fo sui Y (CC	NGS WERE TAKE FROM VARI SSTANTIAL VARIATION FROM INSEQUENTLY ALL CONTRAC	ous source M existing (Tors shall	S, ARE CONDITIONS. EXERCISE
ES, PA CAL LI	K SO AS INSURE THAT THE Y PARTICULAR ATTENTION NES. ALL WORK SHALL BE F ES, REGULATIONS, STANDAR	TO THIS PREC PERFORMED I	Caution In Accord
e inst Ndare Ation	ALLED IN ACCORD WITH TH DS. IN ALL CASES, THE MOS OCCURS, CONSULT THE BU	IE APPLICABL T STRINGEN ⁻ ILDING ENGI	.e Г Neer and the
or To Ctor Hout I	OR SHALL VISIT SITE AND FI O SUBMISSION OF BIDS. SUB IS FULLY AWARE OF ALL OB REQUESTS FOR ANY ADDITION NDSCAPING THAT IS DISTU	BMISSION OF STRUCTIONS ONAL CHANG	A BID AND WILL ES.
FOR A	THESE DRAWINGS ARE APPR NY EXCAVATION WORK REC S ALSO REQUIRED TO NOTI	UIRED TO LO	DCATE
The e ^v The (Cessai	VENT OF ACCIDENTAL INTER OTHER UTILITY OWNERS. RY PROTECTIVE MEASURES	RRUPTION OF	E SERVICE,
rk ov Uipme	NSTRUCTION OF THIS PROJ /ER AND AROUND THE OTHE /NT. / COST, UTILITY CONNECTIO	R UTILITIES	THE UTILITY
. REFE	R TO THE SPECIFICATIONS	FOR ADDITIC	ONAL
NING D SITE	D MAINTAIN EXISTING PHAS DOWNSTREAM SERVICE FRO LIGHTING, TRANSFORMERS	DM REMOVED 5, ETC.	EQUIPMENT
r devi -Demc	(OR CIRCUIT) IS INDICATED ICES OR EQUIPMENT "UPSTR ILITION" WORKING ORDER. F POSITION, AND BE LABELE	Ream" or "Do "Left-over"	OWNSTREAM" CIRCUIT
RECTO ONDUI ETHER	RIES FOR ALL PANELS AFFEC T AND CONDUCTORS FOR D INDICATED OR NOT (UON).	CTED. EVICES/FIXTO	JRES/ETC.
owne The Re	CES, ETC. (INDICATED FOR R AT THEIR OPTION. MOVAL AND/OR RELOCATIC QUIPMENT.		-
		7	
d all	OU DIG SUBCONTRACTORS SHALL (PROTECTION SERVICE) AT	-	
or to Ntrac	OBTAIN UNDERGROUND ANY CONSTRUCTION. ANY TOR PERFORMING ANY TYP DIECT SHALL CALL OUPS TO		
	IZATION NUMBER.		
IIT SE	ľ		2021-04-30 2021-06-08
R	evisions / Submissions		Date
	NC		
34 Ea	RPO RATED st First Street Dayton, OH st Main Street Richmond, II		
	ITY OF KETTERIN EWOOD ARTS CEN		
тс	RIOR ENVE		7
	ESTORATIO		<u>ت</u>
	2655 OLSON DRIVE Ettering, oh 454		
	ICAL SITE UTILIT		
8.		Date	14/20/2021
410	20605.00 Drawn	(Drawing No.	04/30/2021
9	NK	በ ርገ	U101
	JAE		
	© 2020 LWC,	INCORPORA	ATED





	$1/8^{\circ} = 1^{\circ}.0^{\circ}$					11/8" = 11-0"	
16' 24'	32'		0 2' 4	1' 8' 16'	24	32'	
	1	1	1	1	1		•
7	8	9	10	11	12	13	

ECTED CEILING PLANS, ELEVATION OF ALL WALL AND CEILING MOUNTE	
ANCH CIRCUITING LAY-OUT, AS IND	
OF THREE (3) BRANCH CIRCUITS PE IDED WITH A DEDICATED NEUTRAL AL CONDUCTORS SHALL BE CONSI	
JCTORS ARE RAN IN THE SAME CON DERATE ALL CURRENT CARRYING (NDUIT WITH THOSE
ONDUIT AS REQUIRED PER N.E.C. # AS DEFINED IN N.E.C #100 / 210.4 (C	300.17 AND ANNEX
SHALL NOT BE PERMITTED.	
DE CLEAR ADHESIVE LABELS WITH E FIXTURES IN MECHANICAL ROOMS	TO AVOID
MIZE AVAILABLE LIGHT. SPACE ARO EQUATE LIGHTING TO ALL AREAS OF YPE AS NEEDED TO FULFILL THIS R	ROOM. PROVIDE
M VIEWING AREA TO IDENTIFY EGRE	ESS PATHS AS
ADES DO NOT OBSTRUCT VIEW. CY BATTERY PACKS ARE PROVIDED	
LINE. TI-LEVEL SWITCHING SHALL HAVE	
OARD AND OUTBOARD LAMPS OR F	
ARABOLIC LOUVERS, DOWNLIGHTIN L BE HANDLED WITH COTTON GLOV	ES DURING
VOID FINGERPRINTS OR DIRT DEPO HIPPED AND INSTALLED WITH CLEA	R PLASTIC BAGS TO
PROJECT, AND AFTER CONSTRUC	RT OR FINGER
SOLVENT RECOMMENDED BY THE I DER TO TURN OVER TO THE OWNER	
E SECURED SUCH THAT THE FORCE S, LOUVERS, OR DOOR FRAMES DO	
OMPLETELY FLUSH WITH FINISHED	
ISWITCHED CONDUCTOR TO ALL E> PACKS AS REQUIRED.	KIT SIGNS,
SED NOTES	
LE TO SIDE OF JOIST ABOVE BOTTO XGH-IN/FOR WIRE/ESS ACCE8S POIL EE/DETAIL ON SHEET '1.12003.'	
CONNECTRAC RACEWAY AND ALL	
ROM INDICATED WALL TO POWER A RECEPTACLE DEVICE 'C:RW1/1' AT E.	POWER HUB AND
L. LES IN PARTIAL HEIGHT WALL. E.C. S ND ONE (1) 0.75" CONDUIT FOR POWI	
SSIBLE CEILING.	
CONNECT EXISTING CEILING MOUN F NEW CEILING.	
OR POSITION SWITCH AND THE INTO E	
ALL AND RECONNECT EXISTING WIF	
SWITCH AND FLOW SWITCH ON LIMI LL INTERLOCK SWITCHES WITH FIRE	ALARM SYSTEM.
ONE FOR FIRE ALARM ANNUNCIATIC TTON MOUNTED TO BOTTOM SIDE C	
(ITY SYSTEM AS NECESSARY. 0R FOR ELECTRICAL STOVE AND (2);	#8 CU & (1)#10 GND.
CONFIGURATION IN FIELD PRIOR TO TO MODULAR FURNITURE FOR PLOT	TER. FURNITURE
IVISIONS FOR ADDITIONAL COMBO F TION. COORDINATE FINAL TERMINAT	
IDORS. G DOOR POSITION SWITCHES FROM	1 EXISTING GALLERY
RITY SYSTEM. CEPTACLES, CEILING RECEPTACLES	
TCH INTERIOR COLOR WITHIN LOBE	
ALL SWITCHES AT 3'-0" AFF TO CONT FROM LEFT TO RIGHT: a,b,c,d,e,f.	
ALL SWITCHES AT 3'-0" AFF TO CONT FROM LEFT TO RIGHT: a,b,c,d,e,f.	
RECEPTACLE TO EXTERIOR WALL OF	
/-1PH, 20A BRANCH CIRCUIT TO SER	
FIRE ALARM DEVICE AND INSTALL N	EW DEVICE IN SAME
FIRE ALARM DEVICE AND INSTALL N	SYSTEM.
FIRE ALARM DEVICE AND INSTALL N NIT FROM OUTDOOR UNIT FOR SPLIT SWITCH FOR CC-01. VS OF DIMMER SWITCHES AT 4'-0" AF 3Y. DIMMER SWITCHES ON TOP ROW RES SUB-TYPE a1,b1,c1,d1,e1,f1,g1. DI	SYSTEM. FF AND 4'-6" AFF TO / FROM LEFT TO MMER SWITCHES
FIRE ALARM DEVICE AND INSTALL N NIT FROM OUTDOOR UNIT FOR SPLIT SWITCH FOR CC-01. VS OF DIMMER SWITCHES AT 4'-0" AF 3Y. DIMMER SWITCHES ON TOP ROW RES SUB-TYPE a1,b1,c1,d1,e1,f1,g1. DI TO RIGHT CONTROL LIGHT FIXTURES	F AND 4'-6" AFF TO / FROM LEFT TO MMER SWITCHES S SUB-TYPE
FIRE ALARM DEVICE AND INSTALL N NIT FROM OUTDOOR UNIT FOR SPLIT SWITCH FOR CC-01. VS OF DIMMER SWITCHES AT 4'-0" AF 3Y. DIMMER SWITCHES ON TOP ROW RES SUB-TYPE a1,b1,c1,d1,e1,f1,g1. DI TO RIGHT CONTROL LIGHT FIXTURES VITCH TO CONTROL ALL LIGHTS WITH ICATED LIGHTING WITHIN CORRIDOF	SYSTEM. FF AND 4'-6" AFF TO / FROM LEFT TO MMER SWITCHES S SUB-TYPE HIN LOBBY AND A
FIRE ALARM DEVICE AND INSTALL N NIT FROM OUTDOOR UNIT FOR SPLIT SWITCH FOR CC-01. VS OF DIMMER SWITCHES AT 4'-0" AF 3Y. DIMMER SWITCHES ON TOP ROW RES SUB-TYPE a1,b1,c1,d1,e1,f1,g1. DI TO RIGHT CONTROL LIGHT FIXTURES	F AND 4'-6" AFF TO / FROM LEFT TO MMER SWITCHES S SUB-TYPE HIN LOBBY AND A RS, LOBBIES AND
FIRE ALARM DEVICE AND INSTALL N NIT FROM OUTDOOR UNIT FOR SPLIT SWITCH FOR CC-01. VS OF DIMMER SWITCHES AT 4'-0" AF 3Y. DIMMER SWITCHES ON TOP ROW RES SUB-TYPE a1,b1,c1,d1,e1,f1,g1. DI TO RIGHT CONTROL LIGHT FIXTURES VITCH TO CONTROL ALL LIGHTS WITH ICATED LIGHTING WITHIN CORRIDOF UILDING. NCY EGRESS LIGHT AHEAD OF ANY/	SYSTEM. F AND 4'-6" AFF TO / FROM LEFT TO MMER SWITCHES S SUB-TYPE HIN LOBBY AND A RS, LOBBIES AND /ALL LOCAL
FIRE ALARM DEVICE AND INSTALL N NIT FROM OUTDOOR UNIT FOR SPLIT SWITCH FOR CC-01. VS OF DIMMER SWITCHES AT 4'-0" AF 3Y. DIMMER SWITCHES ON TOP ROW RES SUB-TYPE a1,b1,c1,d1,e1,f1,g1. DI TO RIGHT CONTROL LIGHT FIXTURES VITCH TO CONTROL ALL LIGHTS WITH ICATED LIGHTING WITHIN CORRIDOF UILDING. NCY EGRESS LIGHT AHEAD OF ANY/ VITHIN THIS ROOM TO STRUCTURE. I NEEDED. VS OF DIMMER SWITCHES AT 3'-6" AF	T SYSTEM. TF AND 4'-6" AFF TO / FROM LEFT TO MMER SWITCHES S SUB-TYPE HIN LOBBY AND A RS, LOBBIES AND /ALL LOCAL E.C. SHALL PROVIDE TF AND 4'-0" AFF,
FIRE ALARM DEVICE AND INSTALL N NIT FROM OUTDOOR UNIT FOR SPLIT SWITCH FOR CC-01. VS OF DIMMER SWITCHES AT 4'-0" AF 3Y. DIMMER SWITCHES ON TOP ROW RES SUB-TYPE a1,b1,c1,d1,e1,f1,g1. DI TO RIGHT CONTROL LIGHT FIXTURES VITCH TO CONTROL ALL LIGHTS WITH ICATED LIGHTING WITHIN CORRIDOF UILDING. NCY EGRESS LIGHT AHEAD OF ANY/ VITHIN THIS ROOM TO STRUCTURE. I NEEDED. VS OF DIMMER SWITCHES AT 3'-6" AF 1. DIMMER SWITCHES ON TOP ROW RES SUB-TYPE a1,b1,c1,d1,e1,f1. DIMM	TSYSTEM. TF AND 4'-6" AFF TO / FROM LEFT TO MMER SWITCHES S SUB-TYPE HIN LOBBY AND A RS, LOBBIES AND /ALL LOCAL E.C. SHALL PROVIDE TF AND 4'-0" AFF, FROM LEFT TO HER SWITCHES ON
FIRE ALARM DEVICE AND INSTALL N NIT FROM OUTDOOR UNIT FOR SPLIT SWITCH FOR CC-01. VS OF DIMMER SWITCHES AT 4'-0" AF BY. DIMMER SWITCHES ON TOP ROW RES SUB-TYPE a1,b1,c1,d1,e1,f1,g1. DI TO RIGHT CONTROL LIGHT FIXTURES VITCH TO CONTROL ALL LIGHTS WITH ICATED LIGHTING WITHIN CORRIDOF UILDING. NCY EGRESS LIGHT AHEAD OF ANY/ VITHIN THIS ROOM TO STRUCTURE. IN REEDED. VS OF DIMMER SWITCHES AT 3'-6" AF 1. DIMMER SWITCHES AT 3'-6" AF 1. DIMMER SWITCHES ON TOP ROW RES SUB-TYPE a1,b1,c1,d1,e1,f1. DIMM RIGHT CONTROL LIGHT FIXTURES SU	T SYSTEM. TF AND 4'-6" AFF TO / FROM LEFT TO MMER SWITCHES S SUB-TYPE HIN LOBBY AND A RS, LOBBIES AND ALL LOCAL E.C. SHALL PROVIDE TF AND 4'-0" AFF, FROM LEFT TO HER SWITCHES ON JB-TYPE
FIRE ALARM DEVICE AND INSTALL N NIT FROM OUTDOOR UNIT FOR SPLIT SWITCH FOR CC-01. VS OF DIMMER SWITCHES AT 4'-0" AF 3Y. DIMMER SWITCHES ON TOP ROW RES SUB-TYPE a1,b1,c1,d1,e1,f1,g1. DI TO RIGHT CONTROL LIGHT FIXTURES VITCH TO CONTROL ALL LIGHTS WITH ICATED LIGHTING WITHIN CORRIDOF UILDING. NCY EGRESS LIGHT AHEAD OF ANY/ VITHIN THIS ROOM TO STRUCTURE. I NEEDED. VS OF DIMMER SWITCHES AT 3'-6" AF 1. DIMMER SWITCHES ON TOP ROW RES SUB-TYPE a1,b1,c1,d1,e1,f1. DIMM RIGHT CONTROL LIGHT FIXTURES SU IGHT TO REPLACE REMOVED LIGHT RANCH CIRCUIT AND LIGHTING CON	SYSTEM. FF AND 4'-6" AFF TO / FROM LEFT TO MMER SWITCHES S SUB-TYPE HIN LOBBY AND A RS, LOBBIES AND /ALL LOCAL FF AND 4'-0" AFF, FROM LEFT TO HER SWITCHES ON JB-TYPE FIXTURES.
FIRE ALARM DEVICE AND INSTALL N NIT FROM OUTDOOR UNIT FOR SPLIT SWITCH FOR CC-01. VS OF DIMMER SWITCHES AT 4'-0" AF 3Y. DIMMER SWITCHES ON TOP ROW 2ES SUB-TYPE a1,b1,c1,d1,e1,f1,g1. DI TO RIGHT CONTROL LIGHT FIXTURES VITCH TO CONTROL ALL LIGHTS WITH ICATED LIGHTING WITHIN CORRIDOF UILDING. NCY EGRESS LIGHT AHEAD OF ANY/ VITHIN THIS ROOM TO STRUCTURE. I NEEDED. VS OF DIMMER SWITCHES AT 3'-6" AF 1. DIMMER SWITCHES ON TOP ROW 2ES SUB-TYPE a1,b1,c1,d1,e1,f1. DIMM RIGHT CONTROL LIGHT FIXTURES SU IGHT TO REPLACE REMOVED LIGHT RANCH CIRCUIT AND LIGHTING CON EA. VS OF DIMMER SWITCHES AT 3'-6" AF	SYSTEM. F AND 4'-6" AFF TO / FROM LEFT TO MMER SWITCHES S SUB-TYPE HIN LOBBY AND A RS, LOBBIES AND /ALL LOCAL E.C. SHALL PROVIDE FF AND 4'-0" AFF, FROM LEFT TO HER SWITCHES ON JB-TYPE FIXTURES. TROLS SERVING FF AND 4'-0" AFF,
FIRE ALARM DEVICE AND INSTALL N NIT FROM OUTDOOR UNIT FOR SPLIT SWITCH FOR CC-01. VS OF DIMMER SWITCHES AT 4'-0" AF 3Y. DIMMER SWITCHES ON TOP ROW 2ES SUB-TYPE a1,b1,c1,d1,e1,f1,g1. DI TO RIGHT CONTROL ALL LIGHTS WITH ICATED LIGHTING WITHIN CORRIDOF UILDING. NCY EGRESS LIGHT AHEAD OF ANY/ VITHIN THIS ROOM TO STRUCTURE. I NEEDED. VS OF DIMMER SWITCHES AT 3'-6" AF 1. DIMMER SWITCHES ON TOP ROW 2ES SUB-TYPE a1,b1,c1,d1,e1,f1. DIMM RIGHT CONTROL LIGHT FIXTURES SU IGHT TO REPLACE REMOVED LIGHT VRANCH CIRCUIT AND LIGHTING CON EA. VS OF DIMMER SWITCHES AT 3'-6" AF 2. DIMMER SWITCHES ON TOP ROW 2ES SUB-TYPE a1,b1,c1,d1,e1,f1. DIMM	SYSTEM. F AND 4'-6" AFF TO / FROM LEFT TO MMER SWITCHES S SUB-TYPE HIN LOBBY AND A RS, LOBBIES AND /ALL LOCAL E.C. SHALL PROVIDE FF AND 4'-0" AFF, FROM LEFT TO HER SWITCHES ON JB-TYPE FIXTURES. ITROLS SERVING FF AND 4'-0" AFF, FROM LEFT TO HER SWITCHES ON
FIRE ALARM DEVICE AND INSTALL N NIT FROM OUTDOOR UNIT FOR SPLIT SWITCH FOR CC-01. VS OF DIMMER SWITCHES AT 4'-0" AF 3Y. DIMMER SWITCHES ON TOP ROW 2ES SUB-TYPE a1,b1,c1,d1,e1,f1,g1. DI TO RIGHT CONTROL ALL LIGHTS WITH ICATED LIGHTING WITHIN CORRIDOF UILDING. NCY EGRESS LIGHT AHEAD OF ANY/ VITHIN THIS ROOM TO STRUCTURE. I NEEDED. VS OF DIMMER SWITCHES AT 3'-6" AF 1. DIMMER SWITCHES ON TOP ROW 2ES SUB-TYPE a1,b1,c1,d1,e1,f1. DIMM RIGHT CONTROL LIGHT FIXTURES SU IGHT TO REPLACE REMOVED LIGHT RANCH CIRCUIT AND LIGHTING CON EA. VS OF DIMMER SWITCHES AT 3'-6" AF 2. DIMMER SWITCHES ON TOP ROW	SYSTEM. F AND 4'-6" AFF TO / FROM LEFT TO MMER SWITCHES S SUB-TYPE HIN LOBBY AND A RS, LOBBIES AND /ALL LOCAL E.C. SHALL PROVIDE FF AND 4'-0" AFF, FROM LEFT TO HER SWITCHES ON JB-TYPE FIXTURES. ITROLS SERVING FF AND 4'-0" AFF, FROM LEFT TO HER SWITCHES ON
FIRE ALARM DEVICE AND INSTALL N NIT FROM OUTDOOR UNIT FOR SPLIT SWITCH FOR CC-01. VS OF DIMMER SWITCHES AT 4'-0" AF 3Y. DIMMER SWITCHES ON TOP ROW 2ES SUB-TYPE a1,b1,c1,d1,e1,f1,g1. DI TO RIGHT CONTROL ALL LIGHTS WITH ICATED LIGHTING WITHIN CORRIDOF UILDING. NCY EGRESS LIGHT AHEAD OF ANY/ VITHIN THIS ROOM TO STRUCTURE. I NEEDED. VS OF DIMMER SWITCHES AT 3'-6" AF 1. DIMMER SWITCHES ON TOP ROW 2ES SUB-TYPE a1,b1,c1,d1,e1,f1. DIMM RIGHT CONTROL LIGHT FIXTURES SU IGHT TO REPLACE REMOVED LIGHT VRANCH CIRCUIT AND LIGHTING CON EA. VS OF DIMMER SWITCHES AT 3'-6" AF 2. DIMMER SWITCHES ON TOP ROW 2ES SUB-TYPE a1,b1,c1,d1,e1,f1. DIMM	SYSTEM. F AND 4'-6" AFF TO / FROM LEFT TO MMER SWITCHES S SUB-TYPE HIN LOBBY AND A RS, LOBBIES AND /ALL LOCAL E.C. SHALL PROVIDE FF AND 4'-0" AFF, FROM LEFT TO HER SWITCHES ON JB-TYPE FIXTURES. ITROLS SERVING FF AND 4'-0" AFF, FROM LEFT TO HER SWITCHES ON
FIRE ALARM DEVICE AND INSTALL N NIT FROM OUTDOOR UNIT FOR SPLIT SWITCH FOR CC-01. VS OF DIMMER SWITCHES AT 4'-0" AF 3Y. DIMMER SWITCHES ON TOP ROW 2ES SUB-TYPE a1,b1,c1,d1,e1,f1,g1. DI TO RIGHT CONTROL ALL LIGHTS WITH ICATED LIGHTING WITHIN CORRIDOF UILDING. NCY EGRESS LIGHT AHEAD OF ANY/ VITHIN THIS ROOM TO STRUCTURE. I NEEDED. VS OF DIMMER SWITCHES AT 3'-6" AF 1. DIMMER SWITCHES ON TOP ROW 2ES SUB-TYPE a1,b1,c1,d1,e1,f1. DIMM RIGHT CONTROL LIGHT FIXTURES SU IGHT TO REPLACE REMOVED LIGHT VRANCH CIRCUIT AND LIGHTING CON EA. VS OF DIMMER SWITCHES AT 3'-6" AF 2. DIMMER SWITCHES ON TOP ROW 2ES SUB-TYPE a1,b1,c1,d1,e1,f1. DIMM	SYSTEM. F AND 4'-6" AFF TO / FROM LEFT TO MMER SWITCHES S SUB-TYPE HIN LOBBY AND A RS, LOBBIES AND /ALL LOCAL E.C. SHALL PROVIDE FF AND 4'-0" AFF, FROM LEFT TO HER SWITCHES ON JB-TYPE FIXTURES. ITROLS SERVING FF AND 4'-0" AFF, FROM LEFT TO HER SWITCHES ON
FIRE ALARM DEVICE AND INSTALL N NIT FROM OUTDOOR UNIT FOR SPLIT SWITCH FOR CC-01. VS OF DIMMER SWITCHES AT 4'-0" AF 3Y. DIMMER SWITCHES ON TOP ROW 2ES SUB-TYPE a1,b1,c1,d1,e1,f1,g1. DI TO RIGHT CONTROL ALL LIGHTS WITH ICATED LIGHTING WITHIN CORRIDOF UILDING. NCY EGRESS LIGHT AHEAD OF ANY/ VITHIN THIS ROOM TO STRUCTURE. I NEEDED. VS OF DIMMER SWITCHES AT 3'-6" AF 1. DIMMER SWITCHES ON TOP ROW 2ES SUB-TYPE a1,b1,c1,d1,e1,f1. DIMM RIGHT CONTROL LIGHT FIXTURES SU IGHT TO REPLACE REMOVED LIGHT VRANCH CIRCUIT AND LIGHTING CON EA. VS OF DIMMER SWITCHES AT 3'-6" AF 2. DIMMER SWITCHES ON TOP ROW 2ES SUB-TYPE a1,b1,c1,d1,e1,f1. DIMM	SYSTEM. F AND 4'-6" AFF TO / FROM LEFT TO MMER SWITCHES S SUB-TYPE HIN LOBBY AND A RS, LOBBIES AND /ALL LOCAL E.C. SHALL PROVIDE FF AND 4'-0" AFF, FROM LEFT TO HER SWITCHES ON JB-TYPE FIXTURES. ITROLS SERVING FF AND 4'-0" AFF, FROM LEFT TO HER SWITCHES ON
FIRE ALARM DEVICE AND INSTALL N NIT FROM OUTDOOR UNIT FOR SPLIT SWITCH FOR CC-01. VS OF DIMMER SWITCHES AT 4'-0" AF 3Y. DIMMER SWITCHES ON TOP ROW 2ES SUB-TYPE a1,b1,c1,d1,e1,f1,g1. DI TO RIGHT CONTROL ALL LIGHTS WITH ICATED LIGHTING WITHIN CORRIDOF UILDING. NCY EGRESS LIGHT AHEAD OF ANY/ VITHIN THIS ROOM TO STRUCTURE. I NEEDED. VS OF DIMMER SWITCHES AT 3'-6" AF 1. DIMMER SWITCHES ON TOP ROW 2ES SUB-TYPE a1,b1,c1,d1,e1,f1. DIMM RIGHT CONTROL LIGHT FIXTURES SU IGHT TO REPLACE REMOVED LIGHT VRANCH CIRCUIT AND LIGHTING CON EA. VS OF DIMMER SWITCHES AT 3'-6" AF 2. DIMMER SWITCHES ON TOP ROW 2ES SUB-TYPE a1,b1,c1,d1,e1,f1. DIMM	SYSTEM. F AND 4'-6" AFF TO / FROM LEFT TO MMER SWITCHES S SUB-TYPE HIN LOBBY AND A RS, LOBBIES AND /ALL LOCAL E.C. SHALL PROVIDE FF AND 4'-0" AFF, FROM LEFT TO HER SWITCHES ON JB-TYPE FIXTURES. ITROLS SERVING FF AND 4'-0" AFF, FROM LEFT TO HER SWITCHES ON
FIRE ALARM DEVICE AND INSTALL N VIT FROM OUTDOOR UNIT FOR SPLIT SWITCH FOR CC-01. VS OF DIMMER SWITCHES AT 4'-0" AF 3Y. DIMMER SWITCHES ON TOP ROW RES SUB-TYPE a1,b1,c1,d1,e1,f1,g1. DI TO RIGHT CONTROL ALL LIGHTS WITH ICATED LIGHTING WITHIN CORRIDOF UILDING. NCY EGRESS LIGHT AHEAD OF ANY/ VITHIN THIS ROOM TO STRUCTURE. IN NEEDED. VS OF DIMMER SWITCHES AT 3'-6" AF 1. DIMMER SWITCHES ON TOP ROW RES SUB-TYPE a1,b1,c1,d1,e1,f1. DIMM RIGHT CONTROL LIGHT FIXTURES SU IGHT TO REPLACE REMOVED LIGHT PRANCH CIRCUIT AND LIGHTING CON EA. VS OF DIMMER SWITCHES AT 3'-6" AF 2. DIMMER SWITCHES ON TOP ROW RES SUB-TYPE a1,b1,c1,d1,e1,f1. DIMM RIGHT CONTROL LIGHT FIXTURES SU IGHT TO REPLACE REMOVED SAT 3'-6" AF 2. DIMMER SWITCHES AT 3'-6" AF 3. DIMMER SWITCHES ON TOP ROW RES SUB-TYPE a1,b1,c1,d1,e1,f1. DIMM RIGHT CONTROL LIGHT FIXTURES SU IGHT CONTROL LIGHT FIXTURES SU IGH	SYSTEM. FF AND 4'-6" AFF TO / FROM LEFT TO MMER SWITCHES S SUB-TYPE HIN LOBBY AND A RS, LOBBIES AND /ALL LOCAL E.C. SHALL PROVIDE FF AND 4'-0" AFF, FROM LEFT TO IER SWITCHES ON JB-TYPE FIXTURES. TROLS SERVING FF AND 4'-0" AFF, FROM LEFT TO IER SWITCHES ON JB-TYPE FIXTURES. TROLS SERVING FF AND 4'-0" AFF, FROM LEFT TO IER SWITCHES ON JB-TYPE
FIRE ALARM DEVICE AND INSTALL N NIT FROM OUTDOOR UNIT FOR SPLIT SWITCH FOR CC-01. VS OF DIMMER SWITCHES AT 4'-0" AF 3Y. DIMMER SWITCHES ON TOP ROW 2ES SUB-TYPE a1,b1,c1,d1,e1,f1,g1. DI TO RIGHT CONTROL LIGHT FIXTURES VITCH TO CONTROL ALL LIGHTS WITH ICATED LIGHTING WITHIN CORRIDOF UILDING. NCY EGRESS LIGHT AHEAD OF ANY/ VITHIN THIS ROOM TO STRUCTURE. IN NEEDED. VS OF DIMMER SWITCHES AT 3'-6" AF 1. DIMMER SWITCHES ON TOP ROW 2ES SUB-TYPE a1,b1,c1,d1,e1,f1. DIMM RIGHT CONTROL LIGHT FIXTURES SU IGHT TO REPLACE REMOVED LIGHT IRANCH CIRCUIT AND LIGHTING CON EA. VS OF DIMMER SWITCHES AT 3'-6" AF 2. DIMMER SWITCHES ON TOP ROW 2ES SUB-TYPE a1,b1,c1,d1,e1,f1. DIMM RIGHT CONTROL LIGHT FIXTURES SU IGHT TO REPLACE REMOVED LIGHT IRANCH CIRCUIT AND LIGHTING CON EA. VS OF DIMMER SWITCHES AT 3'-6" AF 2. DIMMER SWITCHES ON TOP ROW 2ES SUB-TYPE a1,b1,c1,d1,e1,f1. DIMM RIGHT CONTROL LIGHT FIXTURES SU IGHT TO REPLACE REMOVED LIGHT IRANCH CIRCUIT AND LIGHTING CON EA. VS OF DIMMER SWITCHES AT 3'-6" AF 2. DIMMER SWITCHES ON TOP ROW 2ES SUB-TYPE a1,b1,c1,d1,e1,f1. DIMM RIGHT CONTROL LIGHT FIXTURES SU IGHT TO REPLACE REMOVED LIGHT IT SET 2	SYSTEM. F AND 4'-6" AFF TO / FROM LEFT TO MMER SWITCHES S SUB-TYPE HIN LOBBY AND A RS, LOBBIES AND /ALL LOCAL E.C. SHALL PROVIDE FF AND 4'-0" AFF, FROM LEFT TO HIR SWITCHES ON JB-TYPE FIXTURES. TROLS SERVING FF AND 4'-0" AFF, FROM LEFT TO HER SWITCHES ON JB-TYPE FIXTURES. TROLS SERVING FF AND 4'-0" AFF, FROM LEFT TO HER SWITCHES ON JB-TYPE JB-TYPE Z021-04-30 Z021-04-30
FIRE ALARM DEVICE AND INSTALL N NIT FROM OUTDOOR UNIT FOR SPLIT SWITCH FOR CC-01. VS OF DIMMER SWITCHES AT 4'-0" AF 3Y. DIMMER SWITCHES ON TOP ROW 2ES SUB-TYPE a1,b1,c1,d1,e1,f1,g1. DI TO RIGHT CONTROL ALL LIGHTS WITH ICATED LIGHTING WITHIN CORRIDOF UILDING. NCY EGRESS LIGHT AHEAD OF ANY/ VITHIN THIS ROOM TO STRUCTURE. I NEEDED. VS OF DIMMER SWITCHES AT 3'-6" AF 1. DIMMER SWITCHES ON TOP ROW 2ES SUB-TYPE a1,b1,c1,d1,e1,f1. DIMM RIGHT CONTROL LIGHT FIXTURES SU IGHT TO REPLACE REMOVED LIGHT VRANCH CIRCUIT AND LIGHTING CON EA. VS OF DIMMER SWITCHES AT 3'-6" AF 2. DIMMER SWITCHES ON TOP ROW 2ES SUB-TYPE a1,b1,c1,d1,e1,f1. DIMM	SYSTEM. FF AND 4'-6" AFF TO / FROM LEFT TO MMER SWITCHES S SUB-TYPE HIN LOBBY AND A RS, LOBBIES AND /ALL LOCAL E.C. SHALL PROVIDE FF AND 4'-0" AFF, FROM LEFT TO MER SWITCHES ON JB-TYPE FIXTURES. TROLS SERVING FF AND 4'-0" AFF, FROM LEFT TO MER SWITCHES ON JB-TYPE 2021-04-30
FIRE ALARM DEVICE AND INSTALL N NIT FROM OUTDOOR UNIT FOR SPLIT SWITCH FOR CC-01. VS OF DIMMER SWITCHES ON TOP ROW 25 SUB-TYPE a1,b1,c1,d1,e1,f1,g1. DI TO RIGHT CONTROL ALL LIGHTS WITH ICATED LIGHTING WITHIN CORRIDOF UILDING. NCY EGRESS LIGHT AHEAD OF ANY/ VITHIN THIS ROOM TO STRUCTURE. I NEEDED. VS OF DIMMER SWITCHES AT 3'-6" AF 1. DIMMER SWITCHES ON TOP ROW 25 SUB-TYPE a1,b1,c1,d1,e1,f1. DIMMER RIGHT TO REPLACE REMOVED LIGHT IRANCH CIRCUIT AND LIGHTING CON EA. VS OF DIMMER SWITCHES AT 3'-6" AF 2. DIMMER SWITCHES ON TOP ROW 25 SUB-TYPE a1,b1,c1,d1,e1,f1. DIMMER RIGHT CONTROL LIGHT FIXTURES SU IGHT TO REPLACE REMOVED LIGHT IRANCH CIRCUIT AND LIGHTING CON EA. VS OF DIMMER SWITCHES AT 3'-6" AF 2. DIMMER SWITCHES ON TOP ROW 25 SUB-TYPE a1,b1,c1,d1,e1,f1. DIMMER RIGHT CONTROL LIGHT FIXTURES SU IGHT CONTROL LIGHT FIXTURES SU 4. TI SET 2 Revisions / Submissions	SYSTEM. F AND 4'-6" AFF TO / FROM LEFT TO MMER SWITCHES S SUB-TYPE HIN LOBBY AND A RS, LOBBIES AND /ALL LOCAL E.C. SHALL PROVIDE FF AND 4'-0" AFF, FROM LEFT TO HIR SWITCHES ON JB-TYPE FIXTURES. TROLS SERVING FF AND 4'-0" AFF, FROM LEFT TO HER SWITCHES ON JB-TYPE FIXTURES. TROLS SERVING FF AND 4'-0" AFF, FROM LEFT TO HER SWITCHES ON JB-TYPE JB-TYPE Z021-04-30 Z021-04-30
FIRE ALARM DEVICE AND INSTALL N NIT FROM OUTDOOR UNIT FOR SPLIT SWITCH FOR CC-01. VS OF DIMMER SWITCHES AT 4'-0" AF 3Y. DIMMER SWITCHES ON TOP ROW 2ES SUB-TYPE a1,b1,c1,d1,e1,f1,g1. DI TO RIGHT CONTROL LIGHT FIXTURES VITCH TO CONTROL ALL LIGHTS WITH ICATED LIGHTING WITHIN CORRIDOF UILDING. NCY EGRESS LIGHT AHEAD OF ANY/ VITHIN THIS ROOM TO STRUCTURE. IN NEEDED. VS OF DIMMER SWITCHES AT 3'-6" AF 1. DIMMER SWITCHES ON TOP ROW 2ES SUB-TYPE a1,b1,c1,d1,e1,f1. DIMM RIGHT CONTROL LIGHT FIXTURES SU IGHT TO REPLACE REMOVED LIGHT IRANCH CIRCUIT AND LIGHTING CON EA. VS OF DIMMER SWITCHES AT 3'-6" AF 2. DIMMER SWITCHES ON TOP ROW 2ES SUB-TYPE a1,b1,c1,d1,e1,f1. DIMM RIGHT CONTROL LIGHT FIXTURES SU IGHT TO REPLACE REMOVED LIGHT IRANCH CIRCUIT AND LIGHTING CON EA. VS OF DIMMER SWITCHES AT 3'-6" AF 2. DIMMER SWITCHES ON TOP ROW 2ES SUB-TYPE a1,b1,c1,d1,e1,f1. DIMM RIGHT CONTROL LIGHT FIXTURES SU IGHT TO REPLACE REMOVED LIGHT IRANCH CIRCUIT AND LIGHTING CON EA. VS OF DIMMER SWITCHES AT 3'-6" AF 2. DIMMER SWITCHES ON TOP ROW 2ES SUB-TYPE a1,b1,c1,d1,e1,f1. DIMM RIGHT CONTROL LIGHT FIXTURES SU IGHT TO REPLACE REMOVED LIGHT IT SET 2	SYSTEM. F AND 4'-6" AFF TO / FROM LEFT TO MMER SWITCHES S SUB-TYPE HIN LOBBY AND A RS, LOBBIES AND /ALL LOCAL E.C. SHALL PROVIDE FF AND 4'-0" AFF, FROM LEFT TO HIR SWITCHES ON JB-TYPE FIXTURES. TROLS SERVING FF AND 4'-0" AFF, FROM LEFT TO HER SWITCHES ON JB-TYPE FIXTURES. TROLS SERVING FF AND 4'-0" AFF, FROM LEFT TO HER SWITCHES ON JB-TYPE JB-TYPE Z021-04-30 Z021-04-30
FIRE ALARM DEVICE AND INSTALL N WIT FROM OUTDOOR UNIT FOR SPLIT SWITCH FOR CC-01. (S OF DIMMER SWITCHES AT 4'-0" AF BY. DIMMER SWITCHES ON TOP ROW RES SUB-TYPE a1,b1,c1,d1,e1,f1,g1. DI TO RIGHT CONTROL LIGHT FIXTURES (ITCH TO CONTROL ALL LIGHTS WITH ICATED LIGHTING WITHIN CORRIDOF UILDING. NCY EGRESS LIGHT AHEAD OF ANY/ WITHIN THIS ROOM TO STRUCTURE. I NEEDED. VS OF DIMMER SWITCHES AT 3'-6" AF 1. DIMMER SWITCHES ON TOP ROW RES SUB-TYPE a1,b1,c1,d1,e1,f1. DIMM RIGHT CONTROL LIGHT FIXTURES SU IGHT TO REPLACE REMOVED LIGHT RANCH CIRCUIT AND LIGHTING CON EA. VS OF DIMMER SWITCHES AT 3'-6" AF 2. DIMMER SWITCHES ON TOP ROW RES SUB-TYPE a1,b1,c1,d1,e1,f1. DIMM RIGHT CONTROL LIGHT FIXTURES SU IGHT TO REPLACE REMOVED LIGHT FIXTURES SUB-TYPE a1,b1,c1,d1,e1,f1. DIMM RIGHT CONTROL LIGHT FIXTURES SU IGHT SET IGHT	SYSTEM. F AND 4'-6" AFF TO / FROM LEFT TO MMER SWITCHES S UB-TYPE HIN LOBBY AND A RS, LOBBIES AND ALL LOCAL E.C. SHALL PROVIDE F AND 4'-0" AFF, FROM LEFT TO HER SWITCHES ON JB-TYPE FIXTURES. TROLS SERVING F AND 4'-0" AFF, FROM LEFT TO HER SWITCHES ON JB-TYPE 2021-04-30 2021-06-08 Date
FIRE ALARM DEVICE AND INSTALL N WIT FROM OUTDOOR UNIT FOR SPLIT SWITCH FOR CC-01. (S OF DIMMER SWITCHES AT 4'-0" AF 3Y. DIMMER SWITCHES ON TOP ROW RES SUB-TYPE a1,b1,c1,d1,e1,f1,g1. DI TO RIGHT CONTROL LIGHT FIXTURES (ITCH TO CONTROL ALL LIGHTS WITH ICATED LIGHTING WITHIN CORRIDOF UILDING. NCY EGRESS LIGHT AHEAD OF ANY/ WITHIN THIS ROOM TO STRUCTURE. I NEEDED. VS OF DIMMER SWITCHES AT 3'-6" AF 1. DIMMER SWITCHES ON TOP ROW RES SUB-TYPE a1,b1,c1,d1,e1,f1. DIMM RIGHT CONTROL LIGHT FIXTURES SU IGHT TO REPLACE REMOVED LIGHT RANCH CIRCUIT AND LIGHTING CON 2. DIMMER SWITCHES ON TOP ROW RIGHT CONTROL LIGHT FIXTURES SU IGHT TO REPLACE REMOVED LIGHT RANCH CIRCUIT AND LIGHTING CON 2. DIMMER SWITCHES ON TOP ROW RIGHT CONTROL LIGHT FIXTURES SU IGHT SET 2 ICO RPO RATED IGHT SET 2 ICO RPO RATED IGHT FIXTURES DAY IGHT SET IGHT	SYSTEM. F AND 4'-6" AFF TO / FROM LEFT TO MMER SWITCHES S UB-TYPE IIN LOBBY AND A RS, LOBBIES AND ALL LOCAL E.C. SHALL PROVIDE F AND 4'-0" AFF, FROM LEFT TO IER SWITCHES ON JB-TYPE FIXTURES. TROLS SERVING F AND 4'-0" AFF, FROM LEFT TO IER SWITCHES ON JB-TYPE 2021-04-30 2021-04-30 2021-06-08 Date
FIRE ALARM DEVICE AND INSTALL N NIT FROM OUTDOOR UNIT FOR SPLIT SWITCH FOR CC-01. VS OF DIMMER SWITCHES AT 4'-0" AF BY. DIMMER SWITCHES ON TOP ROW VES SUB-TYPE a1,b1,c1,d1,e1,f1,g1. DI TO RIGHT CONTROL ALL LIGHT FIXTURES VITCH TO CONTROL ALL LIGHTS WITH ICATED LIGHTING WITHIN CORRIDOF UILDING. NCY EGRESS LIGHT AHEAD OF ANY/ VITHIN THIS ROOM TO STRUCTURE. I NEEDED. VS OF DIMMER SWITCHES AT 3'-6" AF 1. DIMMER SWITCHES ON TOP ROW VES SUB-TYPE a1,b1,c1,d1,e1,f1. DIMMER RIGHT CONTROL LIGHT FIXTURES SU IGHT TO REPLACE REMOVED LIGHT RANCH CIRCUIT AND LIGHTING CON EA. VS OF DIMMER SWITCHES AT 3'-6" AF 2. DIMMER SWITCHES ON TOP ROW VES SUB-TYPE a1,b1,c1,d1,e1,f1. DIMMER RIGHT CONTROL LIGHT FIXTURES SU IGHT CONTROL LIGHT FIXTURES SU IGHT CONTROL LIGHT FIXTURES SU VS OF DIMMER SWITCHES AT 3'-6" AF 2. DIMMER SWITCHES ON TOP ROW VES SUB-TYPE a1,b1,c1,d1,e1,f1. DIMMER RIGHT CONTROL LIGHT FIXTURES SU IGHT CONTROL LIGHT FIXTURES SU IGHT CONTROL LIGHT FIXTURES SU ATT SET 2 Revisions / Submissions ICVC RPO RATED 434 East First Street Dayton, OH 454 712 East Main Street Richmond, IN 43 INCORPORATED IS A SUB TYPE A SURPER A SUSTON OF A SU INCORPORATED IS A SUB TYPE A SUSTON OF A SU IS A SUB TYPE A SUBMISSIONS IS A SUB TY	SYSTEM. FF AND 4'-6" AFF TO / FROM LEFT TO MMER SWITCHES S SUB-TYPE IIN LOBBY AND A RS, LOBBIES AND /ALL LOCAL E.C. SHALL PROVIDE F AND 4'-0" AFF, FROM LEFT TO MER SWITCHES ON JB-TYPE FIXTURES. TROLS SERVING F AND 4'-0" AFF, FROM LEFT TO MER SWITCHES ON JB-TYPE ITROLS SERVING F AND 4'-0" AFF, FROM LEFT TO MER SWITCHES ON JB-TYPE ITROLS SERVING F AND 4'-0" AFF, FROM LEFT TO MER SWITCHES ON JB-TYPE IDATE Q021-04-30 Q021-06-08 Date 402 937.223.6500 7374 765.966.3546
FIRE ALARM DEVICE AND INSTALL N NIT FROM OUTDOOR UNIT FOR SPLIT SWITCH FOR CC-01. VS OF DIMMER SWITCHES ON TOP ROW RES SUB-TYPE a1,b1,c1,d1,e1,f1,g1. DI TO RIGHT CONTROL LIGHT FIXTURES VITCH TO CONTROL ALL LIGHTS WITH ICATED LIGHTING WITHIN CORRIDOF UILDING. NCY EGRESS LIGHT AHEAD OF ANY/ VITHIN THIS ROOM TO STRUCTURE. I NEEDED. VS OF DIMMER SWITCHES AT 3'-6" AF 1. DIMMER SWITCHES ON TOP ROW RES SUB-TYPE a1,b1,c1,d1,e1,f1. DIMM RIGHT CONTROL LIGHT FIXTURES SU IGHT TO REPLACE REMOVED LIGHT RANCH CIRCUIT AND LIGHTING CON A. VS OF DIMMER SWITCHES AT 3'-6" AF 2. DIMMER SWITCHES ON TOP ROW RES SUB-TYPE a1,b1,c1,d1,e1,f1. DIMM RIGHT CONTROL LIGHT FIXTURES SU IGHT TO REPLACE REMOVED LIGHT RANCH CIRCUIT AND LIGHTING CON EA. VS OF DIMMER SWITCHES AT 3'-6" AF 2. DIMMER SWITCHES ON TOP ROW RES SUB-TYPE a1,b1,c1,d1,e1,f1. DIMM RIGHT CONTROL LIGHT FIXTURES SU IGHT CONTROL LIGHT FIXTURES SU IGHT CONTROL LIGHT FIXTURES SU ITT SET 2 Revisions / Submissions CUCY OF RATED 434 East First Street Dayton, OH 454 712 East Main Street Richmond, IN 47 CITTY OF KETTERING	SYSTEM. F AND 4'-6" AFF TO / FROM LEFT TO MMER SWITCHES S UB-TYPE HIN LOBBY AND A RS, LOBBIES AND /ALL LOCAL E.C. SHALL PROVIDE F AND 4'-0" AFF, FROM LEFT TO IER SWITCHES ON JB-TYPE FIXTURES. ITROLS SERVING F AND 4'-0" AFF, FROM LEFT TO IER SWITCHES ON JB-TYPE 2021-04-30 2021-06-08 Date
FIRE ALARM DEVICE AND INSTALL N NIT FROM OUTDOOR UNIT FOR SPLIT SWITCH FOR CC-01. VS OF DIMMER SWITCHES ON TOP ROW RES SUB-TYPE a1,b1,c1,d1,e1,f1,g1. DI TO RIGHT CONTROL LIGHT FIXTURES VITCH TO CONTROL ALL LIGHTS WITH ICATED LIGHTING WITHIN CORRIDOF UILDING. NCY EGRESS LIGHT AHEAD OF ANY/ VITHIN THIS ROOM TO STRUCTURE. I NEEDED. VS OF DIMMER SWITCHES AT 3'-6" AF 1. DIMMER SWITCHES ON TOP ROW RES SUB-TYPE a1,b1,c1,d1,e1,f1. DIMM RIGHT CONTROL LIGHT FIXTURES SU IGHT TO REPLACE REMOVED LIGHT RANCH CIRCUIT AND LIGHTING CON A. VS OF DIMMER SWITCHES AT 3'-6" AF 2. DIMMER SWITCHES ON TOP ROW RES SUB-TYPE a1,b1,c1,d1,e1,f1. DIMM RIGHT CONTROL LIGHT FIXTURES SU IGHT TO REPLACE REMOVED LIGHT RANCH CIRCUIT AND LIGHTING CON EA. VS OF DIMMER SWITCHES AT 3'-6" AF 2. DIMMER SWITCHES ON TOP ROW RES SUB-TYPE a1,b1,c1,d1,e1,f1. DIMM RIGHT CONTROL LIGHT FIXTURES SU IGHT CONTROL LIGHT FIXTURES SU IGHT CONTROL LIGHT FIXTURES SU ITT SET 2 Revisions / Submissions CUCY OF RATED 434 East First Street Dayton, OH 454 712 East Main Street Richmond, IN 47 CITTY OF KETTERING	SYSTEM. F AND 4'-6" AFF TO / FROM LEFT TO MMER SWITCHES S UB-TYPE HIN LOBBY AND A RS, LOBBIES AND /ALL LOCAL E.C. SHALL PROVIDE F AND 4'-0" AFF, FROM LEFT TO IER SWITCHES ON JB-TYPE FIXTURES. ITROLS SERVING F AND 4'-0" AFF, FROM LEFT TO IER SWITCHES ON JB-TYPE 2021-04-30 2021-06-08 Date
FIRE ALARM DEVICE AND INSTALL N IIT FROM OUTDOOR UNIT FOR SPLIT SWITCH FOR CC-01. VS OF DIMMER SWITCHES AT 4'-0" AF 3Y. DIMMER SWITCHES AT 4'-0" AF TICH TO CONTROL ALL LIGHT SWITH ICATED LIGHTING WITHIN CORRIDOF UILDING. NCY EGRESS LIGHT AHEAD OF ANY/ VITHIN THIS ROOM TO STRUCTURE. I VS OF DIMMER SWITCHES AT 3'-6" AF 1. DIMMER SWITCHES ON TOP ROW 2ES SUB-TYPE a1,b1,c1,d1,e1,f1. DIMM RIGHT CONTROL LIGHT FIXTURES SU IGHT TO REPLACE REMOVED LIGHT RANCH CIRCUIT AND LIGHTING CON A. VS OF DIMMER SWITCHES AT 3'-6" AF 2. DIMMER SWITCHES ON TOP ROW 2ES SUB-TYPE a1,b1,c1,d1,e1,f1. DIMM RIGHT CONTROL LIGHT FIXTURES SU IGHT TO REPLACE REMOVED LIGHT FIXTURES SUB-TYPE a1,b1,c1,d1,e1,f1. DIMM RIGHT CONTROL LIGHT FIXTURES SU ATT SET 2 Revisions / Submissions ICUTY OF KETTERING ROSEWOOD ARTS CENT	SYSTEM. F AND 4'-6" AFF TO / FROM LEFT TO MMER SWITCHES S UB-TYPE IN LOBBY AND A RS, LOBBIES AND ALL LOCAL E.C. SHALL PROVIDE F AND 4'-0" AFF, FROM LEFT TO IER SWITCHES ON JB-TYPE FIXTURES. TROLS SERVING F AND 4'-0" AFF, FROM LEFT TO IER SWITCHES ON JB-TYPE 2021-04-30 2021-06-08 Date 402 937.223.6500 7374 765.966.3546
FIRE ALARM DEVICE AND INSTALL N IIT FROM OUTDOOR UNIT FOR SPLIT SWITCH FOR CC-01. VS OF DIMMER SWITCHES AT 4'-0" AF 3Y. DIMMER SWITCHES ON TOP ROW ES SUB-TYPE a1,b1,c1,d1,e1,f1,g1. DI TO RIGHT CONTROL ALL LIGHT FIXTURES VITCH TO CONTROL ALL LIGHTS WITH ICATED LIGHTING WITHIN CORRIDOF UILDING. NCY EGRESS LIGHT AHEAD OF ANY/ VITHIN THIS ROOM TO STRUCTURE. I VEEDED. VS OF DIMMER SWITCHES AT 3'-6" AF 1. DIMMER SWITCHES ON TOP ROW RES SUB-TYPE a1,b1,c1,d1,e1,f1. DIMM RIGHT CONTROL LIGHT FIXTURES SU IGHT TO REPLACE REMOVED LIGHT IRANCH CIRCUIT AND LIGHTING CON EA. VS OF DIMMER SWITCHES AT 3'-6" AF 2. DIMMER SWITCHES ON TOP ROW RES SUB-TYPE a1,b1,c1,d1,e1,f1. DIMM RIGHT CONTROL LIGHT FIXTURES SU IGHT TO REPLACE REMOVED LIGHT IRANCH CIRCUIT AND LIGHTING CON EA. VS OF DIMMER SWITCHES ON TOP ROW RES SUB-TYPE a1,b1,c1,d1,e1,f1. DIMM RIGHT CONTROL LIGHT FIXTURES SU IGHT CONTROL LIGHT FIXTURES SU IGHT SET 2 Revisions / Submissions ELVOC N CO RPO RATED 434 East First Street Dayton, OH 454 712 East Main Street Richmond, IN 43 CITY OF KETTERING ROSEWOOD ARTS CENT	SYSTEM. F AND 4'-6" AFF TO / FROM LEFT TO MMER SWITCHES S UB-TYPE IN LOBBY AND A RS, LOBBIES AND ALL LOCAL E.C. SHALL PROVIDE F AND 4'-0" AFF, FROM LEFT TO IER SWITCHES ON JB-TYPE FIXTURES. TROLS SERVING F AND 4'-0" AFF, FROM LEFT TO IER SWITCHES ON JB-TYPE 2021-04-30 2021-06-08 Date 402 937.223.6500 7374 765.966.3546
FIRE ALARM DEVICE AND INSTALL N NIT FROM OUTDOOR UNIT FOR SPLIT SWITCH FOR CC-01. VS OF DIMMER SWITCHES ON TOP ROW RES SUB-TYPE a1,b1,c1,d1,e1,f1,g1. DI TO RIGHT CONTROL LIGHT FIXTURES VITCH TO CONTROL ALL LIGHTS WITH ICATED LIGHTING WITHIN CORRIDOF UILDING. NCY EGRESS LIGHT AHEAD OF ANY/ VITHIN THIS ROOM TO STRUCTURE. I NEEDED. VS OF DIMMER SWITCHES AT 3'-6" AF 1. DIMMER SWITCHES ON TOP ROW RES SUB-TYPE a1,b1,c1,d1,e1,f1. DIMM RIGHT CONTROL LIGHT FIXTURES SU IGHT TO REPLACE REMOVED LIGHT RANCH CIRCUIT AND LIGHTING CON A. VS OF DIMMER SWITCHES AT 3'-6" AF 2. DIMMER SWITCHES ON TOP ROW RES SUB-TYPE a1,b1,c1,d1,e1,f1. DIMM RIGHT CONTROL LIGHT FIXTURES SU IGHT TO REPLACE REMOVED LIGHT RANCH CIRCUIT AND LIGHTING CON EA. VS OF DIMMER SWITCHES AT 3'-6" AF 2. DIMMER SWITCHES ON TOP ROW RES SUB-TYPE a1,b1,c1,d1,e1,f1. DIMM RIGHT CONTROL LIGHT FIXTURES SU IGHT CONTROL LIGHT FIXTURES SU IGHT CONTROL LIGHT FIXTURES SU ITT SET 2 Revisions / Submissions CUCY OF RATED 434 East First Street Dayton, OH 454 712 East Main Street Richmond, IN 47 CITY OF KETTERING	SYSTEM. F AND 4'-6" AFF TO / FROM LEFT TO MMER SWITCHES S UB-TYPE IN LOBBY AND A RS, LOBBIES AND ALL LOCAL E.C. SHALL PROVIDE F AND 4'-0" AFF, FROM LEFT TO IER SWITCHES ON JB-TYPE FIXTURES. TROLS SERVING F AND 4'-0" AFF, FROM LEFT TO IER SWITCHES ON JB-TYPE 2021-04-30 2021-06-08 Date 402 937.223.6500 7374 765.966.3546
FIRE ALARM DEVICE AND INSTALL N IT FROM OUTDOOR UNIT FOR SPLIT SWITCH FOR CC-01. VS OF DIMMER SWITCHES AT 4'-0' AF 3Y. DIMMER SWITCHES ON TOP ROW RES SUB-TYPE a1,b1,c1,d1,e1,f1,g1. DI TO RIGHT CONTROL ALL LIGHTS WITH ICATED LIGHTING WITHIN CORRIDOF UILDING. NCY EGRESS LIGHT AHEAD OF ANY/ WITHIN THIS ROOM TO STRUCTURE. I VE OF DIMMER SWITCHES AT 3'-6' AF 1. DIMMER SWITCHES ON TOP ROW VES SUB-TYPE a1,b1,c1,d1,e1,f1. DIMM RIGHT CONTROL LIGHT FIXTURES SU IGHT TO REPLACE REMOVED LIGHT IRANCH CIRCUIT AND LIGHTING CON 2A. VS OF DIMMER SWITCHES AT 3'-6'' AF 2. DIMMER SWITCHES ON TOP ROW VES SUB-TYPE a1,b1,c1,d1,e1,f1. DIMM RIGHT CONTROL LIGHT FIXTURES SU MIT SET 2 Revisions / Submissions LVCC CNTROL LIGHT FIXTURES SU 434 East First Street Dayton, OH 454 712 East Main Street Richmond, IN 47 CITY OF KETTERING ROSEWOOD ARTS CENT	SYSTEM. F AND 4'-6" AFF TO / FROM LEFT TO MMER SWITCHES S UB-TYPE IN LOBBY AND A RS, LOBBIES AND ALL LOCAL E.C. SHALL PROVIDE F AND 4'-0" AFF, FROM LEFT TO IER SWITCHES ON JB-TYPE FIXTURES. TROLS SERVING F AND 4'-0" AFF, FROM LEFT TO IER SWITCHES ON JB-TYPE 2021-04-30 2021-06-08 Date 402 937.223.6500 7374 765.966.3546
FIRE ALARM DEVICE AND INSTALL N IIT FROM OUTDOOR UNIT FOR SPLIT SWITCH FOR CC-01. VS OF DIMMER SWITCHES AT 4'-0" AF 3Y. DIMMER SWITCHES ON TOP ROW ES SUB-TYPE a1,b1,c1,d1,e1,f1,g1. DI TO RIGHT CONTROL ALL LIGHT FIXTURES VITCH TO CONTROL ALL LIGHTS WITH ICATED LIGHTING WITHIN CORRIDOF UILDING. NCY EGRESS LIGHT AHEAD OF ANY/ VITHIN THIS ROOM TO STRUCTURE. I VEEDED. VS OF DIMMER SWITCHES AT 3'-6" AF 1. DIMMER SWITCHES ON TOP ROW RES SUB-TYPE a1,b1,c1,d1,e1,f1. DIMM RIGHT CONTROL LIGHT FIXTURES SU IGHT TO REPLACE REMOVED LIGHT IRANCH CIRCUIT AND LIGHTING CON EA. VS OF DIMMER SWITCHES AT 3'-6" AF 2. DIMMER SWITCHES ON TOP ROW RES SUB-TYPE a1,b1,c1,d1,e1,f1. DIMM RIGHT CONTROL LIGHT FIXTURES SU IGHT TO REPLACE REMOVED LIGHT IRANCH CIRCUIT AND LIGHTING CON EA. VS OF DIMMER SWITCHES ON TOP ROW RES SUB-TYPE a1,b1,c1,d1,e1,f1. DIMM RIGHT CONTROL LIGHT FIXTURES SU IGHT CONTROL LIGHT FIXTURES SU IGHT SET 2 Revisions / Submissions ELVOC N CO RPO RATED 434 East First Street Dayton, OH 454 712 East Main Street Richmond, IN 43 CITY OF KETTERING ROSEWOOD ARTS CENT	SYSTEM. F AND 4'-6" AFF TO / FROM LEFT TO MMER SWITCHES S UB-TYPE IN LOBBY AND A RS, LOBBIES AND ALL LOCAL E.C. SHALL PROVIDE F AND 4'-0" AFF, FROM LEFT TO IER SWITCHES ON JB-TYPE FIXTURES. ITROLS SERVING F AND 4'-0" AFF, FROM LEFT TO IER SWITCHES ON JB-TYPE 2021-04-30 2021-06-08 Date A02 937.223.6500 7374 765.966.3546
FIRE ALARM DEVICE AND INSTALL N WIT FROM OUTDOOR UNIT FOR SPLIT SWITCH FOR CC-01. VS OF DIMMER SWITCHES AT 4'-0' AF BY. DIMMER SWITCHES ON TOP ROW VES SUB-TYPE a1,b1,c1,d1,e1,f1,g1. DI TO RIGHT CONTROL LIGHT FIXTURES VITCH TO CONTROL ALL LIGHTS WITH ICATED LIGHTING WITHIN CORRIDOF UILDING. NCY EGRESS LIGHT AHEAD OF ANY/ WITHIN THIS ROOM TO STRUCTURE. I VEEDED. VS OF DIMMER SWITCHES AT 3'-6' AF 1. DIMMER SWITCHES ON TOP ROW VES SUB-TYPE a1,b1,c1,d1,e1,f1. DIMMER RIGHT CONTROL LIGHT FIXTURES SU IGHT TO REPLACE REMOVED LIGHT RANCH CIRCUIT AND LIGHTING CON EA. VS OF DIMMER SWITCHES AT 3'-6'' AF 2. DIMMER SWITCHES ON TOP ROW VES SUB-TYPE a1,b1,c1,d1,e1,f1. DIMMER RIGHT CONTROL LIGHT FIXTURES SU IGHT CONTROL LIGHT FIXTURES SU MIT SET 2 Revisions / Submissions EVEN C A11 SET 2 REVISIONS / Submissions EUV C A14 East First Street Dayton, OH 454 712 East Main Street Richmond, IN 4' CITY OF KETTERING ROSEWOOD ARTS CENT ERIOR RENOVA BHASE 1 2655 OLSON DRIVE KETTERING, OH 45420	SYSTEM. F AND 4'-6" AFF TO MER SWITCHES S UB-TYPE IIN LOBBY AND A RS, LOBBIES AND ALL LOCAL E.C. SHALL PROVIDE F AND 4'-0" AFF, FROM LEFT TO IER SWITCHES ON JB-TYPE FIXTURES. TROLS SERVING F AND 4'-0" AFF, FROM LEFT TO IER SWITCHES ON JB-TYPE 2021-04-30 2021-06-08 Date A02 937.223.6500 7374 765.966.3546 TION
FIRE ALARM DEVICE AND INSTALL N WIT FROM OUTDOOR UNIT FOR SPLIT SWITCH FOR CC-01. VS OF DIMMER SWITCHES ON TOP ROW RES SUB-TYPE a1,b1,c1,d1,e1,f1,g1. DI TO RIGHT CONTROL ALL LIGHTS WITH ICATED LIGHTING WITHIN CORRIDOR UILDING. NCY EGRESS LIGHT AHEAD OF ANY/ VITHIN THIS ROOM TO STRUCTURE. I NEEDED. VS OF DIMMER SWITCHES AT 3'-6" AF 1. DIMMER SWITCHES ON TOP ROW RES SUB-TYPE a1,b1,c1,d1,e1,f1. DIMM RIGHT CONTROL LIGHT FIXTURES SU IGHT TO REPLACE REMOVED LIGHT RANCH CIRCUIT AND LIGHTING CON EX. VS OF DIMMER SWITCHES AT 3'-6" AF 2. DIMMER SWITCHES ON TOP ROW RES SUB-TYPE a1,b1,c1,d1,e1,f1. DIMM RIGHT CONTROL LIGHT FIXTURES SU IGHT TO REPLACE REMOVED LIGHT RANCH CIRCUIT AND LIGHTING CON EX. VS OF DIMMER SWITCHES AT 3'-6" AF 2. DIMMER SWITCHES ON TOP ROW RES SUB-TYPE a1,b1,c1,d1,e1,f1. DIMM RIGHT CONTROL LIGHT FIXTURES SU IGHT CONTROL LIGHT FIXTURES SU IGHT CONTROL LIGHT FIXTURES SU CONTROL LIGHT FIXTURES SU IGHT CONTROL LIGHT FIXTURES SU CONTROL LIGHT FIXTURES SU IGHT CONTROL SU IGHT CONTROL LIGHT FIXTURES SU IGHT CONTROL SU IGHT CO	SYSTEM. F AND 4'-6" AFF TO MER SWITCHES S UB-TYPE IIN LOBBY AND A RS, LOBBIES AND ALL LOCAL E.C. SHALL PROVIDE F AND 4'-0" AFF, FROM LEFT TO IER SWITCHES ON JB-TYPE FIXTURES. TROLS SERVING F AND 4'-0" AFF, FROM LEFT TO IER SWITCHES ON JB-TYPE 2021-04-30 2021-06-08 Date A02 937.223.6500 7374 765.966.3546 TION
FIRE ALARM DEVICE AND INSTALL N IIT FROM OUTDOOR UNIT FOR SPLIT SWITCH FOR CC-01. YS OF DIMMER SWITCHES AT 4'-0" AF 3Y. DIMMER SWITCHES ON TOP ROW LES SUB-TYPE a1,b1,c1,d1,e1,f1,g1. DI TO RIGHT CONTROL LIGHT FIXTURES ITCH TO CONTROL ALL LIGHTS WITH- ICATED LIGHTING WITHIN CORRIDOF UILDING. NCY EGRESS LIGHT AHEAD OF ANY/ WITHIN THIS ROOM TO STRUCTURE. I VE OF DIMMER SWITCHES AT 3'-6" AF 1. DIMMER SWITCHES ON TOP ROW LES SUB-TYPE a1,b1,c1,d1,e1,f1. DIMM RIGHT CONTROL LIGHT FIXTURES SU IGHT TO REPLACE REMOVED LIGHT IRANCH CIRCUIT AND LIGHTING CON EA. YS OF DIMMER SWITCHES ON TOP ROW LES SUB-TYPE a1,b1,c1,d1,e1,f1. DIMM RIGHT CONTROL LIGHT FIXTURES SU IGHT CONTROL LIGHT FIXTU	SYSTEM. F AND 4'-6" AFF TO MER SWITCHES S UB-TYPE IIN LOBBY AND A RS, LOBBIES AND ALL LOCAL E.C. SHALL PROVIDE F AND 4'-0" AFF, FROM LEFT TO IER SWITCHES ON JB-TYPE FIXTURES. TROLS SERVING F AND 4'-0" AFF, FROM LEFT TO IER SWITCHES ON JB-TYPE 2021-04-30 2021-06-08 Date A02 937.223.6500 7374 765.966.3546 ER ANS
FIRE ALARM DEVICE AND INSTALL N IIT FROM OUTDOOR UNIT FOR SPLIT SWITCH FOR CC-01. YS OF DIMMER SWITCHES AT 4'-0" AF 3Y. DIMMER SWITCHES ON TOP ROW LES SUB-TYPE a1,b1,c1,d1,e1,f1,g1. DI TO RIGHT CONTROL LIGHT FIXTURES ITCH TO CONTROL ALL LIGHTS WITH- ICATED LIGHTING WITHIN CORRIDOF UILDING. NCY EGRESS LIGHT AHEAD OF ANY/ WITHIN THIS ROOM TO STRUCTURE. I VE OF DIMMER SWITCHES AT 3'-6" AF 1. DIMMER SWITCHES ON TOP ROW LES SUB-TYPE a1,b1,c1,d1,e1,f1. DIMM RIGHT CONTROL LIGHT FIXTURES SU IGHT TO REPLACE REMOVED LIGHT IRANCH CIRCUIT AND LIGHTING CON EA. YS OF DIMMER SWITCHES ON TOP ROW LES SUB-TYPE a1,b1,c1,d1,e1,f1. DIMM RIGHT CONTROL LIGHT FIXTURES SU IGHT CONTROL LIGHT FIXTU	SYSTEM. F AND 4'-6" AFF TO MER SWITCHES S UB-TYPE IIN LOBBY AND A RS, LOBBIES AND ALL LOCAL E.C. SHALL PROVIDE F AND 4'-0" AFF, FROM LEFT TO IER SWITCHES ON JB-TYPE FIXTURES. TROLS SERVING F AND 4'-0" AFF, FROM LEFT TO IER SWITCHES ON JB-TYPE 2021-04-30 2021-06-08 Date A02 937.223.6500 7374 765.966.3546 ER ANS
FIRE ALARM DEVICE AND INSTALL N IIT FROM OUTDOOR UNIT FOR SPLIT SWITCH FOR CC-01. YS OF DIMMER SWITCHES AT 4'-0" AF 3Y. DIMMER SWITCHES ON TOP ROW LES SUB-TYPE a1,b1,c1,d1,e1,f1,g1. DI TO RIGHT CONTROL LIGHT FIXTURES ITCH TO CONTROL ALL LIGHTS WITH- ICATED LIGHTING WITHIN CORRIDOF UILDING. NCY EGRESS LIGHT AHEAD OF ANY/ WITHIN THIS ROOM TO STRUCTURE. I VE OF DIMMER SWITCHES AT 3'-6" AF 1. DIMMER SWITCHES ON TOP ROW LES SUB-TYPE a1,b1,c1,d1,e1,f1. DIMM RIGHT CONTROL LIGHT FIXTURES SU IGHT TO REPLACE REMOVED LIGHT IRANCH CIRCUIT AND LIGHTING CON EA. YS OF DIMMER SWITCHES ON TOP ROW LES SUB-TYPE a1,b1,c1,d1,e1,f1. DIMM RIGHT CONTROL LIGHT FIXTURES SU IGHT CONTROL LIGHT FIXTU	SYSTEM. F AND 4'-6" AFF TO / FROM LEFT TO MMER SWITCHES S UB-TYPE IIN LOBBY AND A RS, LOBBIES AND ALL LOCAL E.C. SHALL PROVIDE F AND 4'-0" AFF, FROM LEFT TO IER SWITCHES ON JB-TYPE FIXTURES. TROLS SERVING F AND 4'-0" AFF, FROM LEFT TO IER SWITCHES ON JB-TYPE 402 937.223.6500 7374 765.966.3546 CTION ANS CTION
FIRE ALARM DEVICE AND INSTALL N IIT FROM OUTDOOR UNIT FOR SPLIT SWITCH FOR CC-01. YS OF DIMMER SWITCHES AT 4'-0" AF 3Y. DIMMER SWITCHES ON TOP ROW LES SUB-TYPE a1,b1,c1,d1,e1,f1,g1. DI TO RIGHT CONTROL LIGHT FIXTURES ITCH TO CONTROL ALL LIGHTS WITH- ICATED LIGHTING WITHIN CORRIDOF UILDING. NCY EGRESS LIGHT AHEAD OF ANY/ WITHIN THIS ROOM TO STRUCTURE. I VE OF DIMMER SWITCHES AT 3'-6" AF 1. DIMMER SWITCHES ON TOP ROW LES SUB-TYPE a1,b1,c1,d1,e1,f1. DIMM RIGHT CONTROL LIGHT FIXTURES SU IGHT TO REPLACE REMOVED LIGHT IRANCH CIRCUIT AND LIGHTING CON EA. YS OF DIMMER SWITCHES ON TOP ROW LES SUB-TYPE a1,b1,c1,d1,e1,f1. DIMM RIGHT CONTROL LIGHT FIXTURES SU IGHT CONTROL LIGHT FIXTU	SYSTEM. F AND 4'-6" AFF TO / FROM LEFT TO MMER SWITCHES SUB-TYPE IIN LOBBY AND A RS, LOBBIES AND ALL LOCAL E.C. SHALL PROVIDE F AND 4'-0" AFF, FROM LEFT TO NB-TYPE FIXTURES. TROLS SERVING F AND 4'-0" AFF, FROM LEFT TO NB-TYPE 2021-04-30 2021-06-08 Date 2021-06-08 Date AD2 937.223.6500 7374 765.966.3546 CTION
FIRE ALARM DEVICE AND INSTALL N IT FROM OUTDOOR UNIT FOR SPLIT SWITCH FOR CC-01. VS OF DIMMER SWITCHES AT 4'-0" AF SY. DIMMER SWITCHES ON TOP ROW VES SUB-TYPE a1,b1,c1,d1,a1,f1,d1.DI TO RIGHT CONTROL LIGHT FIXTURES UTCH TO CONTROL ALL LIGHTS WITH COTED LIGHTING WITHIN CORRIDOF ULDDING. NCY EGRESS LIGHT AHEAD OF ANY/ VITHIN THIS ROOM TO STRUCTURE, I VS OF DIMMER SWITCHES ON TOP ROW VES SUB-TYPE a1,b1,c1,d1,a1,f1, DIMM RIGHT CONTROL LIGHT FIXTURES SU IGHT TO REPLACE REMOVED LIGHT RANCH CIRCUIT AND LIGHTING CON A. VS OF DIMMER SWITCHES AT 3'-6" AF 2. DIMMER SWITCHES AT 3'-6" AF 2. DIMMER SWITCHES AT 3'-6" AF 2. DIMMER SWITCHES ON TOP ROW VES SUB-TYPE a1,b1,c1,d1,a1,f1, DIMM RIGHT CONTROL LIGHT FIXTURES SU IGHT TO ROP CON A. VS OF DIMMER SWITCHES AT 3'-6" AF 2. DIMMER SWITCHES ON TOP ROW VES SUB-TYPE a1,b1,c1,d1,a1,f1, DIMM RIGHT CONTROL LIGHT FIXTURES SU IT SET 2	SYSTEM. F AND 4'-6" AFF TO / FROM LEFT TO MMER SWITCHES SUB-TYPE IIN LOBBY AND A RS, LOBBIES AND ALL LOCAL E.C. SHALL PROVIDE F AND 4'-0" AFF, FROM LEFT TO NB-TYPE FIXTURES. TROLS SERVING F AND 4'-0" AFF, FROM LEFT TO NB-TYPE 2021-04-30 2021-06-08 Date 2021-06-08 Date AD2 937.223.6500 7374 765.966.3546 CTION

23

© 2020 LWC, INCORPORATED